





# Agenda

- Requirements
- Hours of Instruction
- Operating Costs
- Fund Sources
- NOVA Processing
- FAQs



# Budgets Bill Requirement







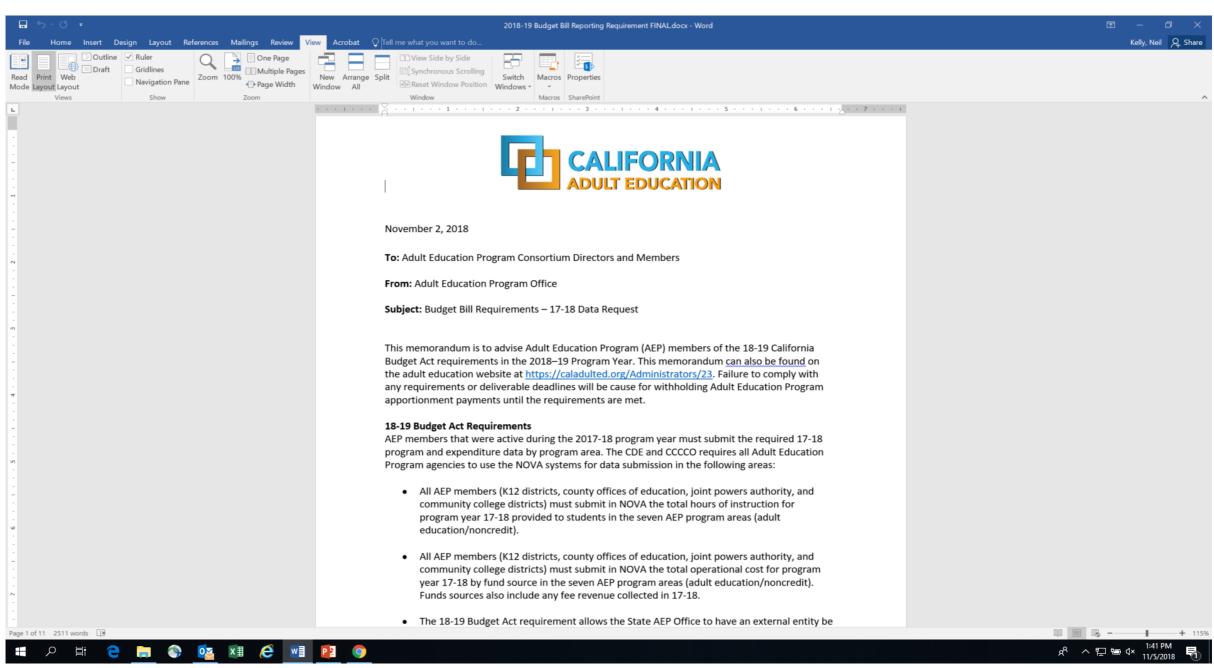
Budget Bill requires 17-18 reports:

- Hours of Instruction by Program Area
- Operational Costs by Program Area
- ✓ All costs including building, in-kind, overhead, etc.
- ✓ All funds sources including fees, donations, grants, contracts, etc.
- ✓ We expect AEP members to enter their best estimate given the information/data from their local and state level systems.

All data must be submitted by February 15, 2019 via the NOVA system.



# 17-18 Program Area Reporting Instructions





# 17-18 Program Area Reporting Instructions

- Instructions issued 11/2/18 to all consortium members, leads, directors, and co-chairs.
- Includes memo, background, operational definitions, methodologies, examples, screen shots, process steps in NOVA, and FAQs.

https://caladulted.org/DownloadFile/652



# **Key Facts**

- Program Areas = 7 AEP Program Areas
- The term "hours of instruction" is defined as any reportable individual that has at least one hour of program related services or instruction in our systems.
- The time period to report beginning July 1, 2017, and ending June 30, 2018.



#### Hours of Instruction Data Sources

Use TOPSPro 17-18 student data

or

Use your local attendance system.

or

 CCDs can use their CCFS-320 Reporting System for noncredit FTES



## **Operational Costs**

- The term "operational costs" is defined as the true cost of running AEP programs.
- This includes space, utilities, custodial, overhead, equipment, as well as the normal day-to-day operational costs (instructional, classified, benefits, supplies, etc.).
- Operational costs also includes administrative costs, which would include administrators who oversee all areas of adult education/noncredit programs.



# Operational Costs (cont.)

 In some districts, some of these costs may be difficult to separate or identify specifically to the adult education/noncredit programs. We encourage districts to prorate these costs and use an allocation methodology that would estimate the true cost of running the adult education/noncredit program.




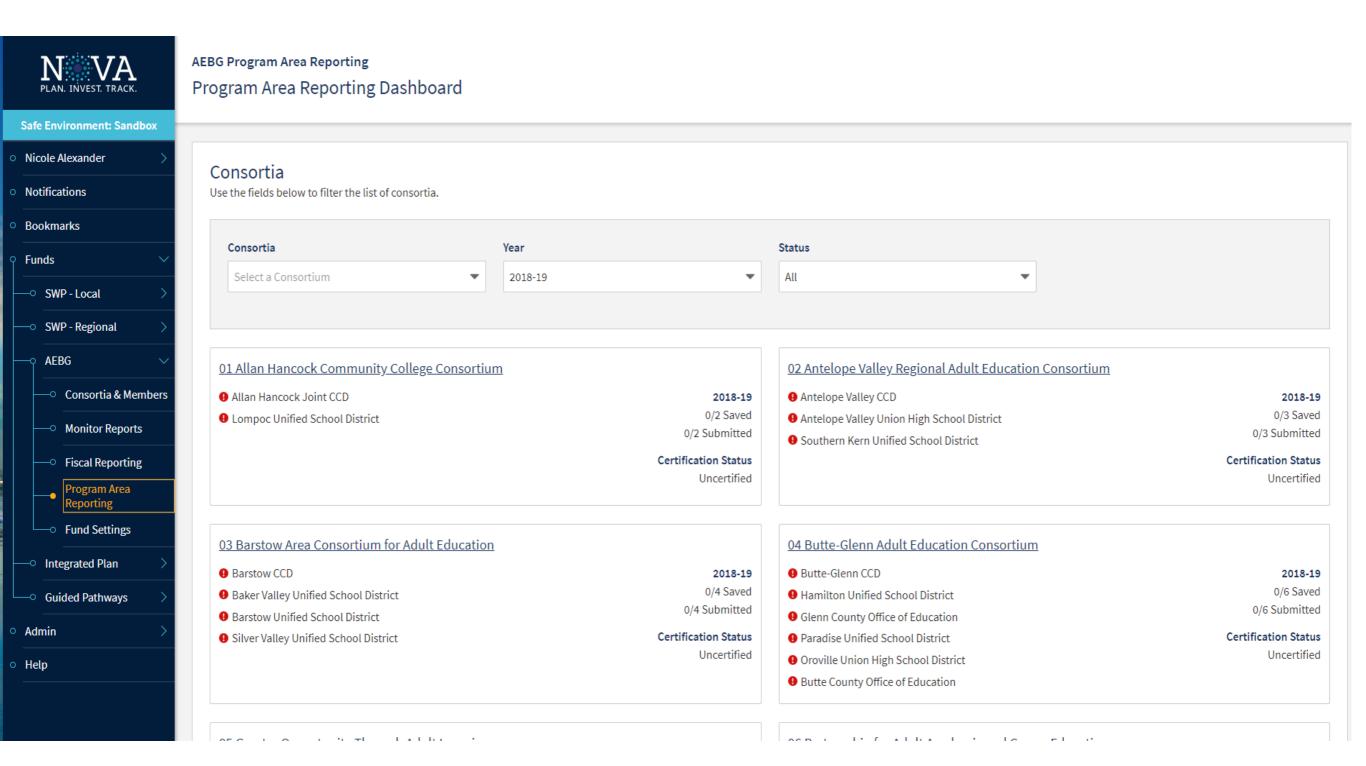
#### **Fund Sources**

- Not only will districts enter the true cost of running AEP programs, they will also enter into NOVA the various fund sources that contributed to these operational costs.
- Not limited to the six main fund sources from AB104 – ec 84916 (a-f).
- Also include fees, contracted services, WIOA I, Strong Workforce, Student Supports, grants, inkind, donations, etc.



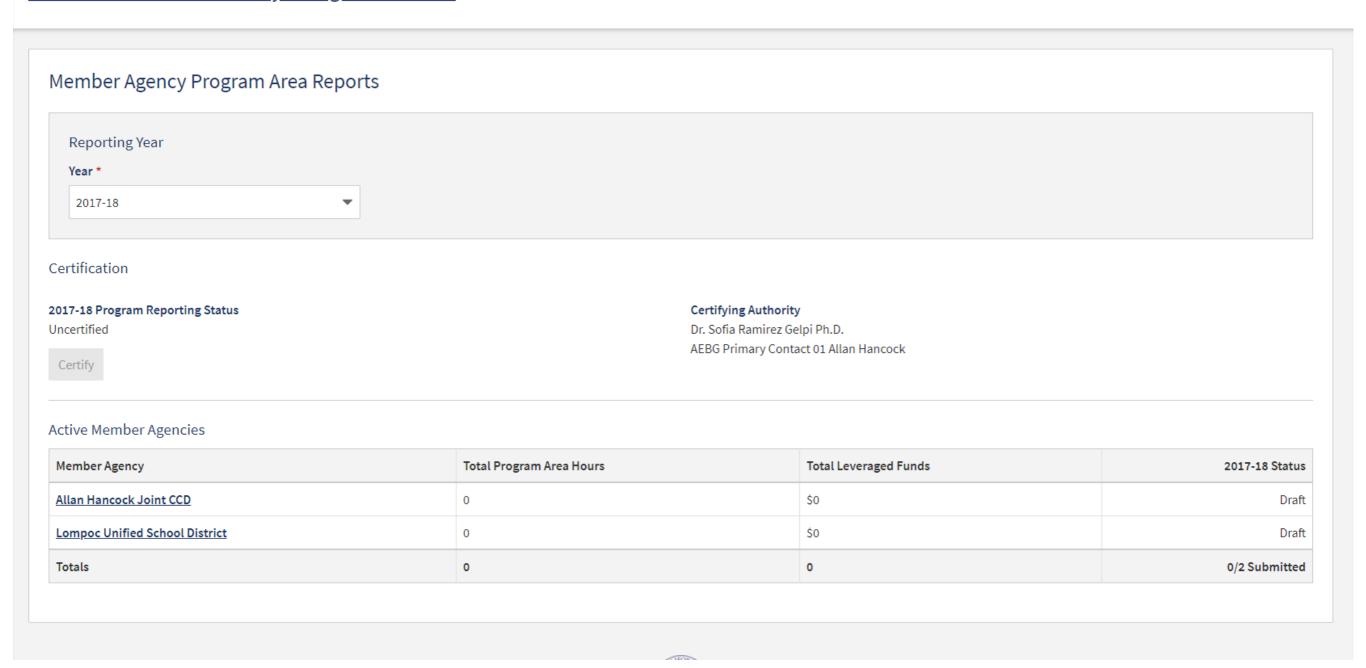
# NOVA Input





**AEBG Program Area Reporting** 

01 Allan Hancock Community College Consortium



AEBG Program Area Consortium Reporting

<u>07 Chabot-Las Positas/Mid-Alameda County Consortium</u>

Certify

#### Active Member Agencies

Member Agency	Total Program Area Hours	Total Leveraged Funds	2017-18 Status
Castro Valley Unified School District	0	\$0	Draft
Chabot-Las Positas CCD	0	\$0	Draft
<u>Dublin Unified School District</u>	0	\$0	Draft
Eden Area ROP JPA (Optional)	0	\$0	Draft
Hayward Unified School District	0	\$0	Draft
<u>Livermore Valley Joint Unified School District</u>	0	\$0	Draft
New Haven Unified School District	0	\$0	Draft
Pleasanton Unified School District	0	\$0	Draft
San Leandro Unified School District	0	\$0	Draft
San Lorenzo Unified School District	0	\$0	Draft
<u>Tri-Valley ROP</u>	0	\$0	Draft

AEBG Program Area Reporting: 2017-18 Allan Hancock Joint CCD

Workflow

Hours Not started

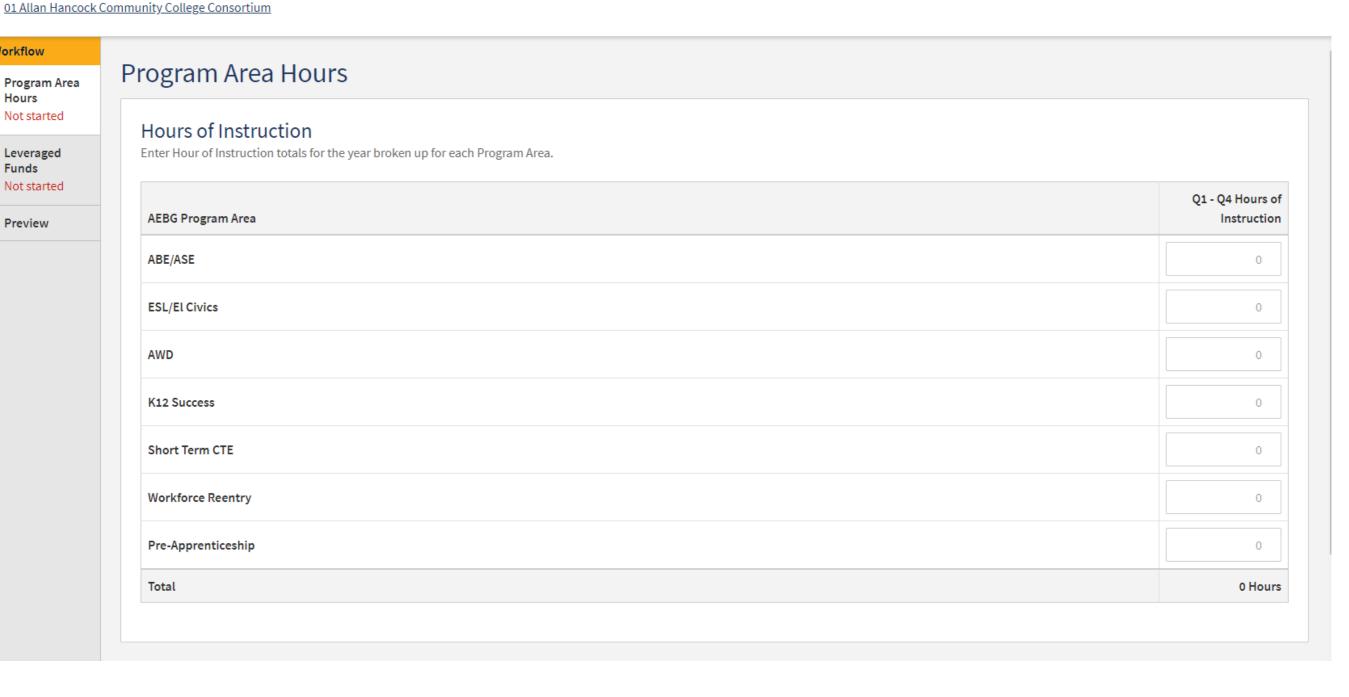
Leveraged

Funds Not started

Preview

Status: Draft





AEBG Program Area Reporting: 2017-18

Allan Hancock Joint CCD

01 Allan Hancock Community College Consortium

Status: Draft



#### Workflow

Program Area Hours Not started

LeveragedFundsNot started

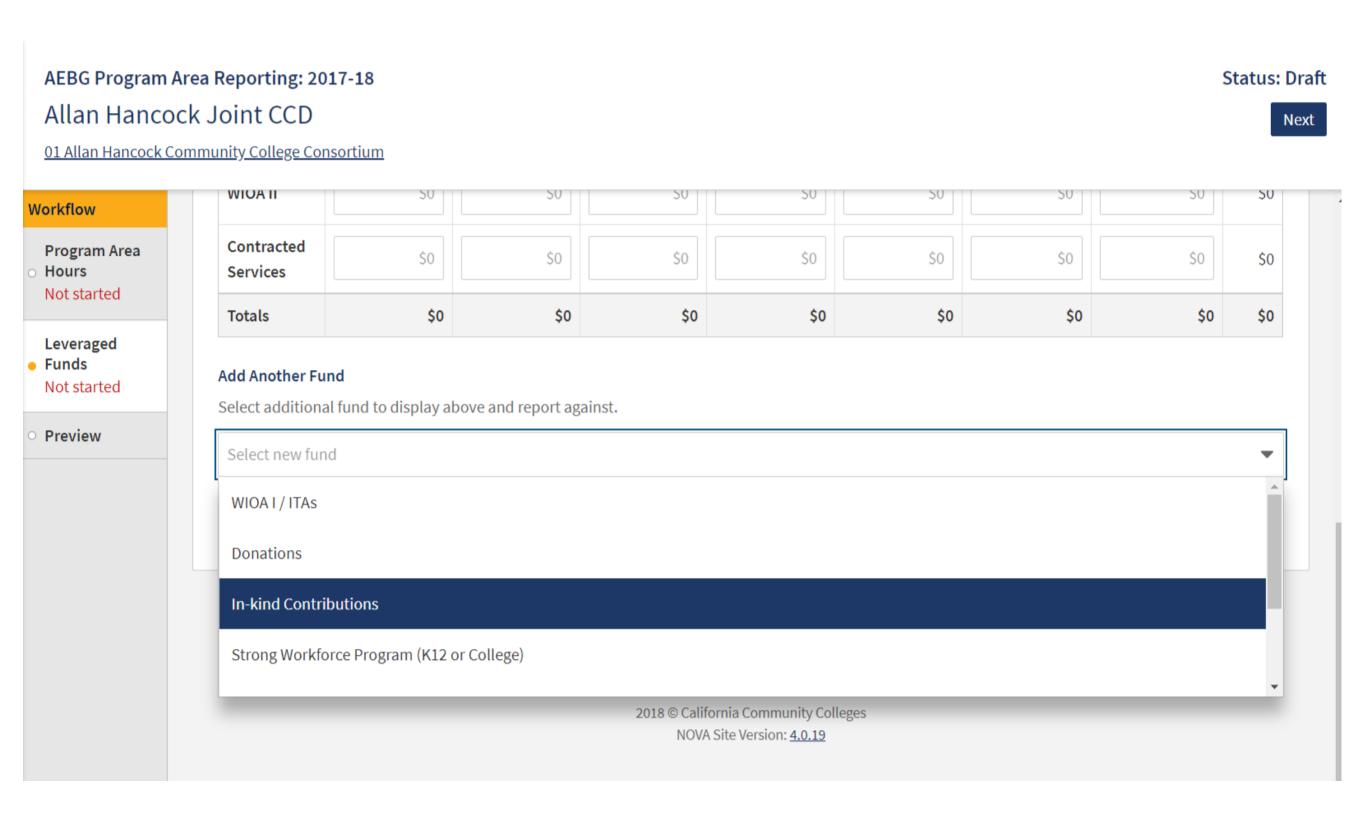
Preview

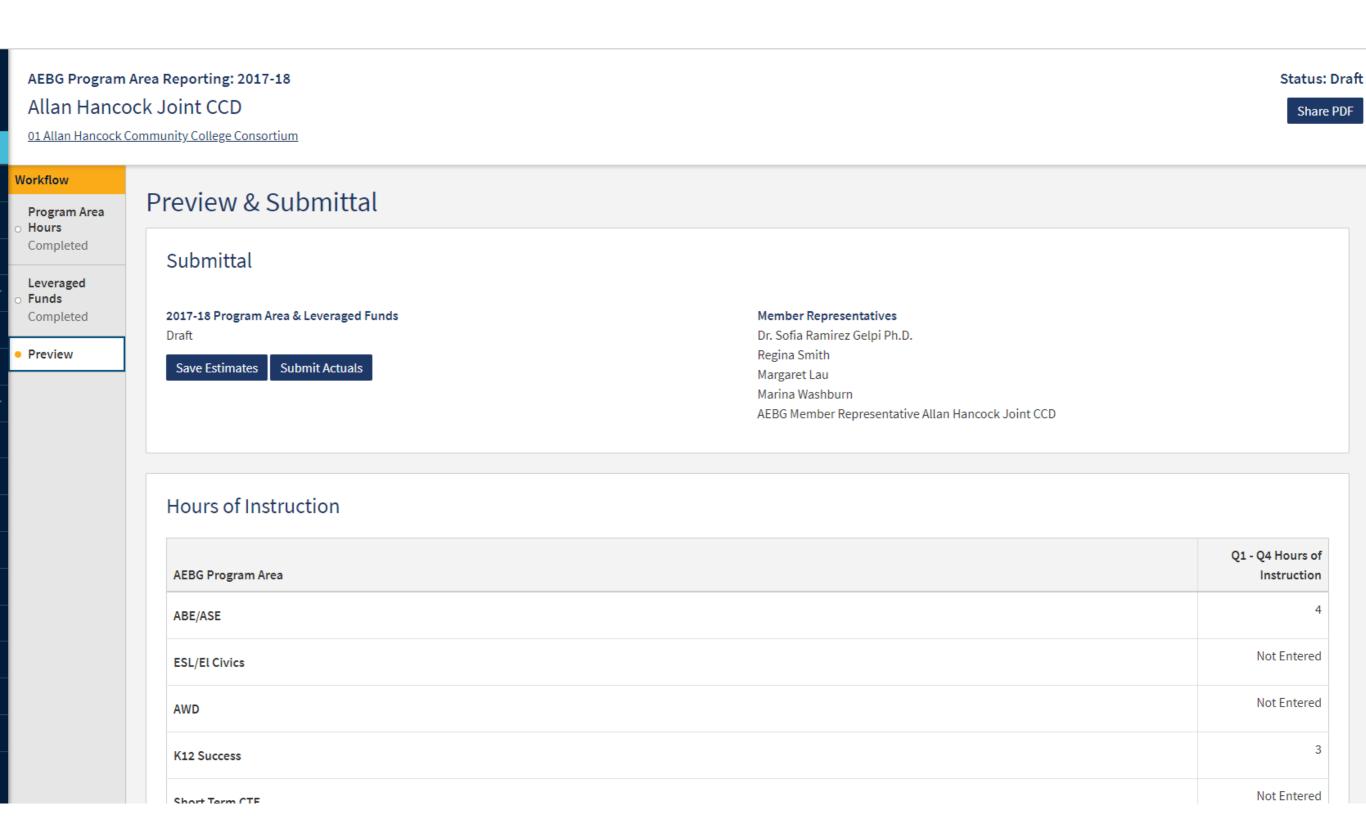
#### Leveraged Funds

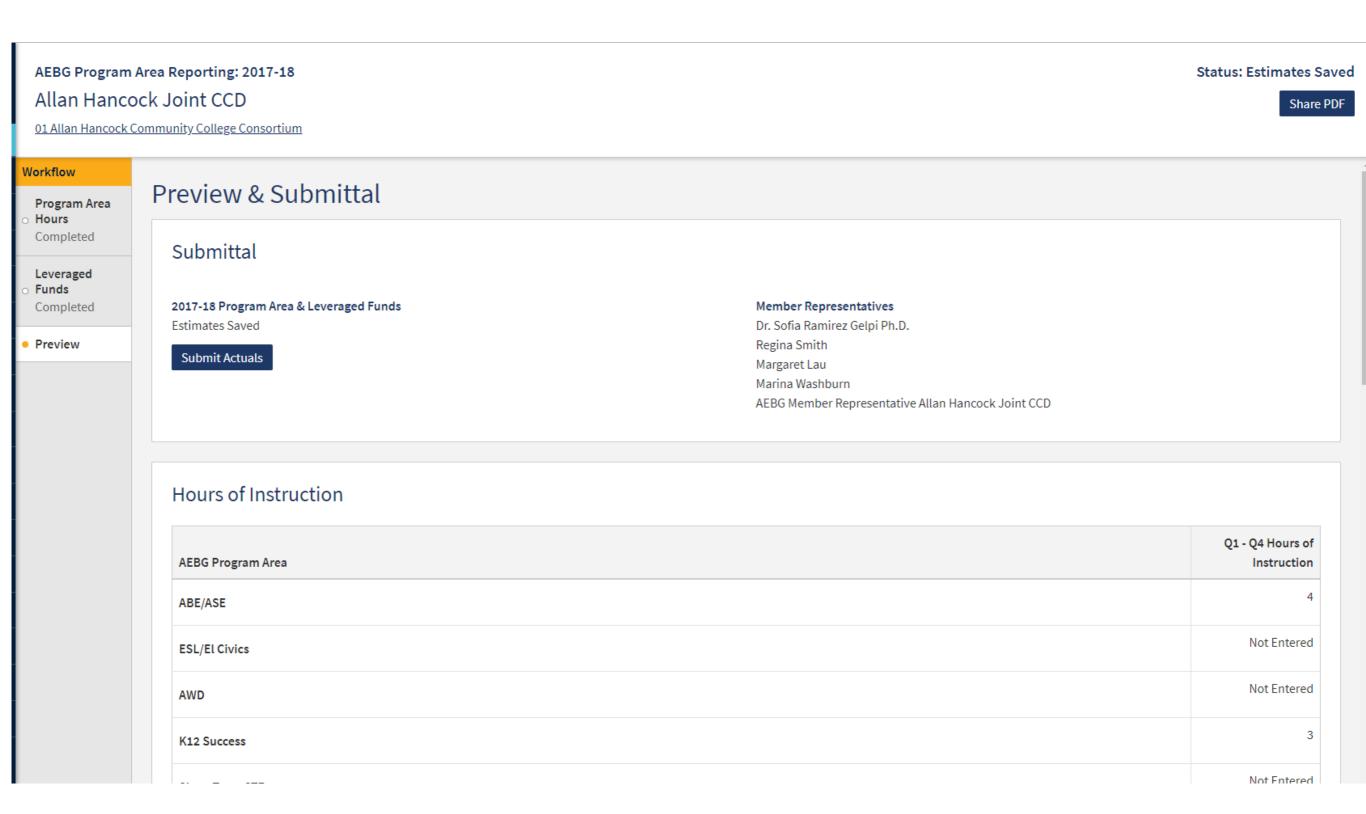
#### Leveraged Funds by Program Area

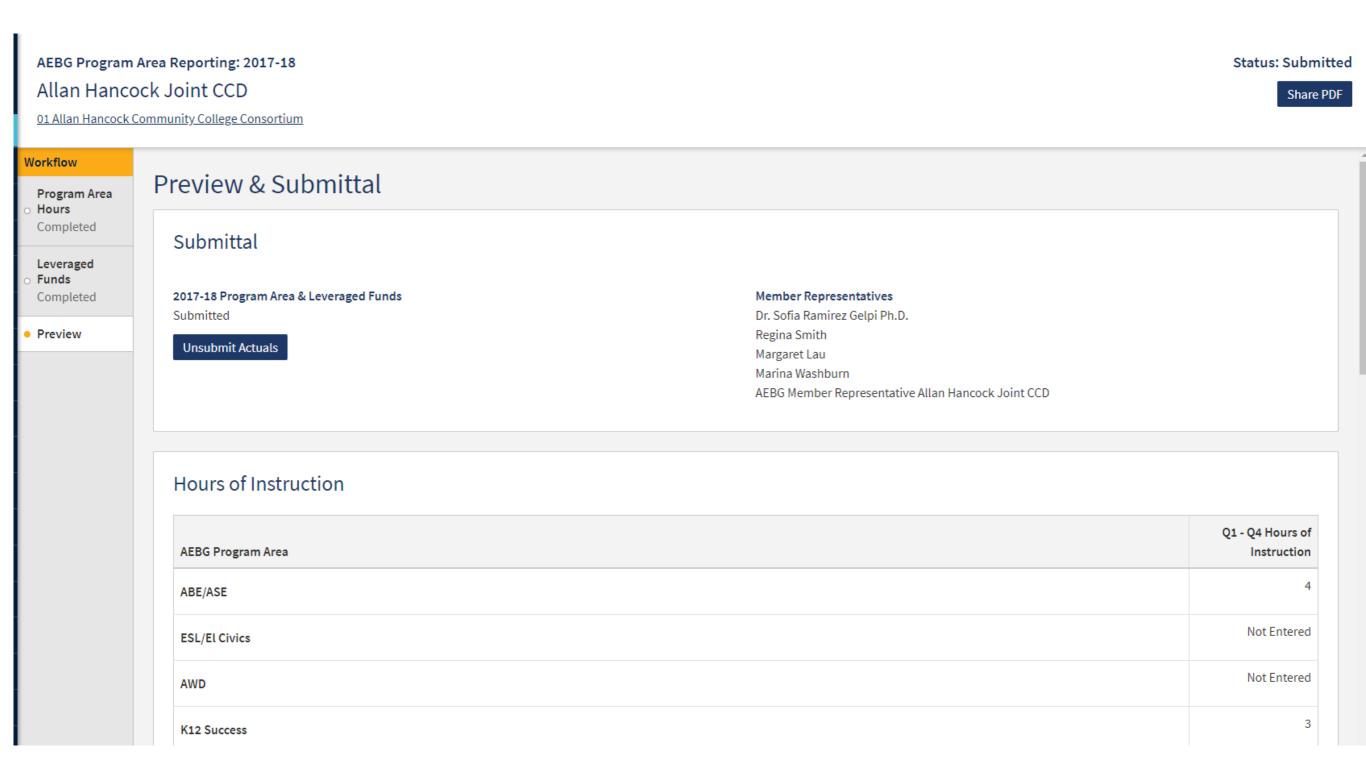
Enter expense totals for each Fund broken up by Program Area.

Fund	ABE/ASE	ESL/El Civics	AWD	K12 Success	Short Term CTE	Workforce Reentry	Pre-Apprenticeship	Totals
AEBG	\$0	\$0	\$0	\$0	\$0	\$0	\$0	\$0
CalWORKs	\$0	\$0	\$0	\$0	\$0	\$0	\$0	\$0
NonCredit	\$0	\$0	\$0	\$0	\$0	\$0	\$0	\$0
Perkins	\$0	\$0	\$0	\$0	\$0	\$0	\$0	\$0
LCFF	\$0	\$0	\$0	\$0	\$0	\$0	\$0	\$0
Fees	\$0	\$0	\$0	\$0	\$0	\$0	\$0	\$0
K12 Adult Ed Jail Funds	\$0	\$0	\$0	\$0	\$0	\$0	\$0	\$0
WIOAII	\$0	\$0	\$0	\$0	\$0	\$0	\$0	\$0
Contracted Services	\$0	\$0	\$0	\$0	\$0	\$0	\$0	\$0
Totals	\$0	\$0	\$0	\$0	\$0	\$0	\$0	\$0



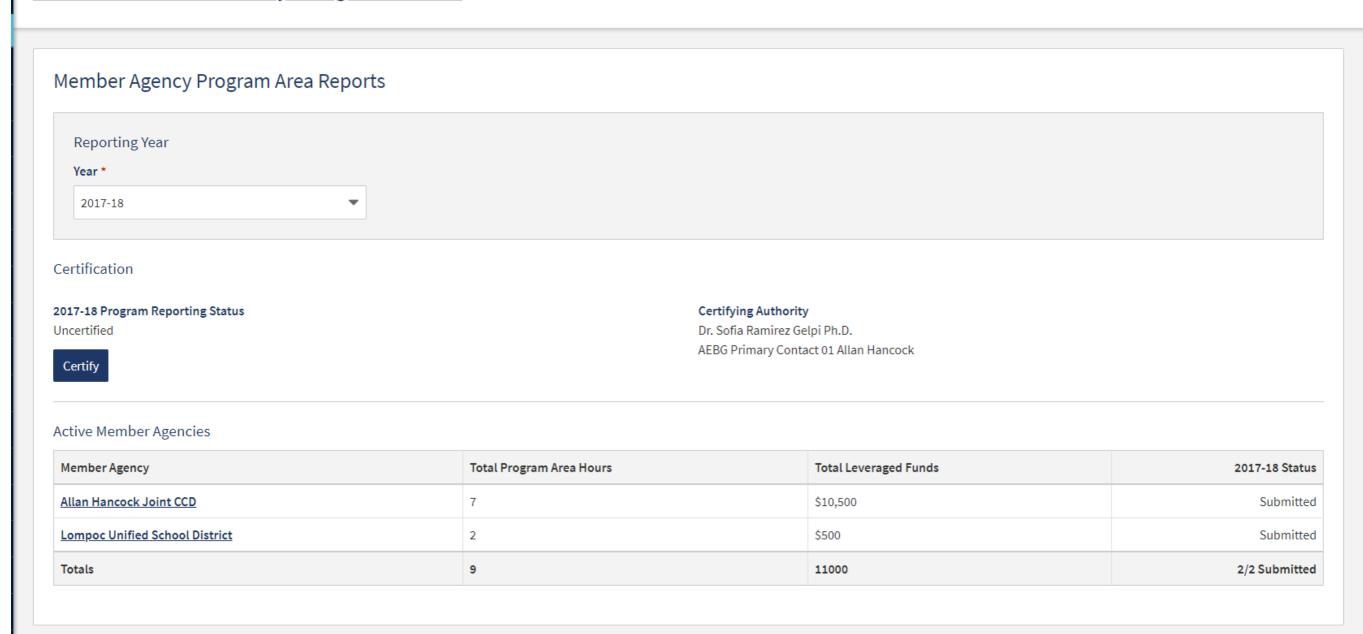






**AEBG Program Area Reporting** 

01 Allan Hancock Community College Consortium



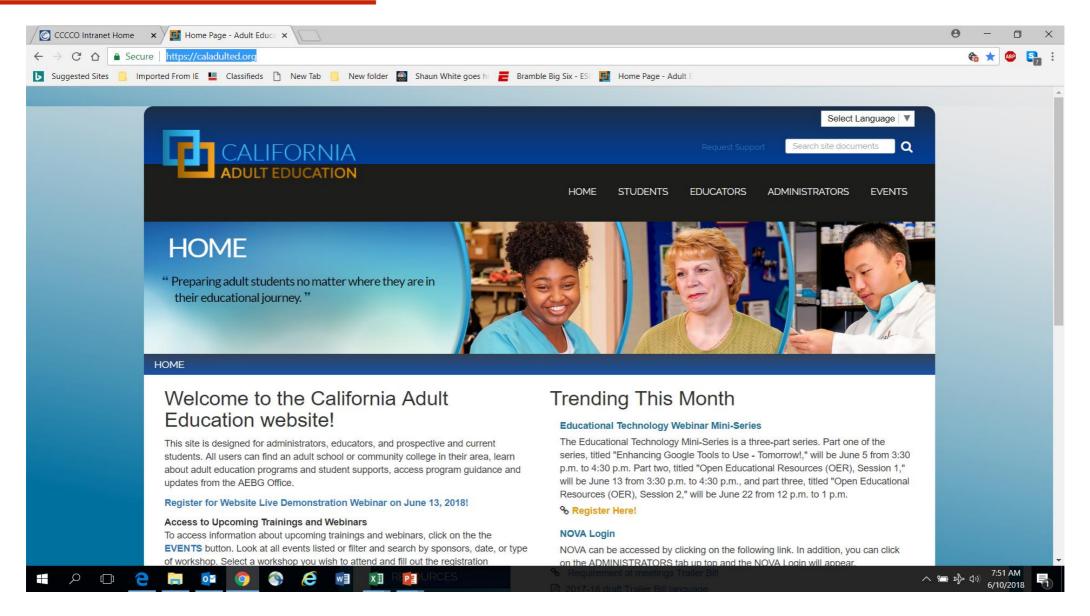


# FAQS





#### **AEBG Web Site**



https://caladulted.org/



## **AEBG TAP**

The AEBG Technical Assistance Program (TAP) provides professional development resources for all AEBG agencies statewide.

#### **AEBG Webinars**

The AEBG Office and the AEBG Technical Assistance Project (TAP) are hosting a series of webinars and events to provide professional development, technical assistance, and important AEBG updates and information. Wednesday's are designated for professional development and Friday's are designated for policy/State updates. Click on the event description below to register for an upcoming webinar or event.

#### 2017 Calendar

**OTAN Resources for Adult Education**