

Why Do My Data Reports Look Different: AEP Dashboard and TOPSpro Enterprise


(and a little bit of COMIS too)

May 12, 2021 1:00pm – 2:00pm





Today's Presenters



Jessica Chittaphong

AEP Dashboard Manager &
Program Coordinator
jchitta@wested.org



Sr. Program Manager
Adult Ed & Workforce Dev
btoso@wested.org



Jay Wright
California Accountability Program
Manager
jwright@casas.org











Is this the right webinar for me?

Goals for Today

Learn about:

- Key features of the AEP Dashboard, COMIS Data Sets, & CASAS TOPSpro Enterprise.
- Uses of the AEP Dashboard, & CASAS TOPSpro Enterprise reports.
- 3. How CASAS TOPSpro Enterprise metrics map to the AEP metrics.
- Introduction to AEP Dashboard: Review April 30 Webinar: Understanding & Using the Adult Education Pipeline
- Changes to the AEP: Review April 27
 Webinar: Understanding and Using the Adult Education Pipeline (AEP) Dashboard for Continuous Improvement

Key Features

	COMIS	TOPSpro Enterprise	AEP Dashboard
Institutions	Noncredit Community College (WIOA II) Noncredit Community College (non-WIOA II)	Noncredit Community College (WIOA II) Adult Schools	Noncredit Community College (WIOA II) Noncredit Community College (non-WIOA II) Adult Schools
Coding Resource	MIS Metrics Data Dictionary	WIOA II Data Dictionary Participant Individual Record Layout (PIRL)	AEP Metrics Data Dictionary
Updated	Semester & Yearly	Quarterly	Yearly
Track Data	Semester	Ongoing	Yearly
Verify & Review	DataMart Semester & Yearly COMIS Report Yearly & Submit Corrections	CAEP Reports: Quarterly & Yearly	Data on Dashboard Yearly
CALIFORNIA			Hect

Key Features

Purposes	COMIS	TOPSpro Enterprise	AEP Dashboard	
Adult Learner Population	Non-credit community college participants	WIOA II Noncredit community college participants Adult School participants	All CAEP participants Regions Consortium College Districts	
Verification & Validation	Logic checks	Automated validation Data Integrity Reports	Match between institutions Deduplication EDD UI Verification	
	track regularly	track regularly	Track annually	
Uses	Ongoing Continuous Improvement Tracking Outcomes Planning		Planning Evaluation Trends Outcomes Equity	
Data informs	COMIS	CAEP WIOA NRS	CAEP Yearly Legislative Reports	
Data display	Data charts	Data charts Dashboards Drill downs	Data charts Graphs Drilldowns Comparison levels	

More About AEP Verification & Validation



Transitions



Enrollments



Earnings



Time Lags







Inquiring Minds Want to Know...

On the Adult Education Pipeline:

- How are metrics identified?
- How are metrics calculated?
- Why are metrics added?
- Why are metrics changed?







So then... How do TOPSpro Enterprise metrics translate to the AEP Dashboard metrics?

TOPSpro	Data	Source
Elements		

CurrentAge (Calculated)

TotalPYHours

IsAEBGProgramAreaESL

ProgramYear

TOPSpro Calculations

AE 202 Students who met all of the following criteria:

• An adult education student age 16+

WHERE CurrentAge ≥ 16

• AND with 12 or more hours across all program areas

AND TotalPYHours ≥ 12 across program year

In the selected year

AND ProgramYear is within the selected year

Who Enrolled in an ESL (or ELL) program area

WHERE IsAEBGProgramAreaESL = 1

In the selected year

AND ProgramYear is within the selected year






So then... How do you make them match

TOPSpro Data Source Elements	-	CurrentAge (Calculated) TotalPYHours IsAEBGProgramAreaESL ProgramYear
TOPSpro Calculations		AE 202 Students who met all of the following criteria: • An adult education student age 16+ WHERE CurrentAge ≥ 16 • AND with 12 or more hours across all program areas AND TotalPYHours ≥ 12 across program year • In the selected year AND ProgramYear is within the selected year • Who Enrolled in an ESL (or ELL) program area WHERE ISAEBGProgramAreaESL = 1 • In the selected year AND ProgramYear is within the selected year



Connecting
The Dots
(or Bubbles)







Identifying Students and Programs from CASAS

INSTRUCTIONAL PROGRAM

Entry Record Field 11/Update
Record Field 5

- Basic Skills (ABE)
- o ESL/ELL
- High School Diploma (HSD)
- High School Equivalency (HSE)
- Career and Technical Education (CTE)
- Adults w/ Disabilities
- Adults Supporting K12
 Student Success

Adult Secondary Education (ASE)



Reportable
Individual
or Adults
Served

HOURS OF INSTRUCTION

Update Record Field 11
Exported to AEP as total number of hours for the program year







Identifying Progress from CASAS

Completed One or More Educational Functional Levels

Participants (with 12+
instruction hours) from ABE,
ESL, or ASE program areas



 Qualifying pre-test and other requirements for NRS Table 4



Flagged as 'CompletedLevel'

Special field for AEP export – calculated from pretest and posttest

Completed a Workforce Preparation Milestone

Participants (with 12+ instruction hours)



LEARNER RESULTS

Update Record Field 9: WORK

- Acquired workforce readiness skills
- Training milestone

Completed an Occupational Skills Gain

Participants (with 12+ instruction hours)



LEARNER RESULTS

Update Record Field 9: WORK

- Met work-based project goal
- Training milestone





Identifying Transition from CASAS

Transition to ASE

Participants (with 12+ instruction hours)
 from ABE and ESL program areas



INSTRUCTIONAL PROGRAM

Entry Record Field 11/Update Record Field 5

- High School Diploma (HSD)
- High School Equivalency (HSE)



 For the 1st time in the same or following year

<u>Transition to Postsecondary</u>

Participants (with 12+ instruction hours)
 from ABE, ESL, or ASE program areas



Flagged as 'HasTransitionToPostSecondary'

Special field for AEP export – Mix of Learner Results from Work and Education



Enrolled in a CTE Program



For the 1st time in the same or following year





Identifying Transition from CASAS

Transition to CTE

Participants (with 12+ instruction hours)
 from ABE, ESL, or ASE program areas



Enrolled in a CTE Program



LEARNER RESULTS

Update Record Field 9: WORK

- Entered job training
- Entered training program
- Entered apprenticeship



 For the 1st time in the same or following year

Transition to Credit College

Participants (with 12+ instruction hours)
 from ABE, ESL, or ASE program areas



LEARNER RESULTS

Update Record Field 9: EDUCATION

- Transition to credit (transfer)
- Transition to credit (non-transfer)



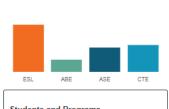
For the 1st time in the same or following year



AEP Score Card

Consortium, member, and regional performance on the Measuring Our Success metrics.

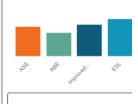
View AEP Score Card



Students and Programs

Explore program enrollment, student demographics, and barriers to employment.

View Students and Programs



Progress

Learn about skills gains in adult basic ESL, workforce preparation, and CTE

View

Select an Earlier Year

Transition

Learn about student transition into postsecondary education and college credit pathways.

View Transition



Select an Earlier Year

Employment and Earnings

Access 2nd and 4th quarter employmer earnings, and earning gains data.

View E

CAEP Outcomes	
The second second	Condin

ees	Passed I-3 (F)	Other Literacy Gains (G)	HSD/HSE Achieved (H)	Pest- Secondary Achieved (I)	Enter Employment Achieved (J)	Increase Wages Achieved (K)	Transition Post-Sec Achieved (L)	Enrollees (M)	Enrollees with any Services Received (N)	Support Service Receive (O)
0	622	776	8	35	315	86	5	1,534	126	68
1115	48	249	58	9	56	14	6	447	261	9
	103	372	17	167	114	49	41	491	148	19
	103	293	17	100	102	49	24	405	109	19
	0	0	0	0	0	0	0	0	0	0
	1	1	0	0	1	0	0	200	0	0
	.0	70.00	0	0.00	0	0	0	1	1	0
	dille	1111111	11/11/11	77777	11111111	Miller.	THE PARTY.	18	1	1
В	877	1,692	100	311	588	198	76	3,096	646	116
	138	332	222	100	110	50	24	476	145	23
2	622	776	58	172	371	106	45	2,321	409	74

nich they are enrolled.

Adult Education Pipeline

CAEP Summary Report











Why do CAEP reports and the AEP Dashboard charts not always match?





			CAEP Program	Enrollment			
					Enrolled in Adults		
					Training to	Enrolled in	
					Support Child	Workforce (re)	Enrolled in
Enrolled in ESL	Enrolled in ABE	Enrolled in ASE	Enrolled in CTE	Enrolled in AWD	School Success	Entry	Preapprenticeship
1534	184	636	491	1	200	405	0
					Enrolled in Adults		
					Training to	Enrolled in	
					Support Child	Workforce (re)	Enrolled in
Enrolled in ESL	Enrolled in ABE	Enrolled in ASE	Enrolled in CTE	Enrolled in AWD	School Success	Entry	Preapprenticeship
1194	119	285	421	*	189	340	*
NOTE: Must be a Pa	rticipant (enrolled in	n a CAEP Program v	with 12+ instruction	onal hours) to be ir	ncluded in these	Subset of Participa	nts Enrolled in CTE
metrics		G		•		•	





	Lit	teracy Gains (Pre/Post)
CAEP Summary Report	Enrollees (B)	Enrollees with pre/post (C)	EFL Gains Achieved (D)
Member Total Unduplicated Count	1314	913	528
AEP Dashboard			
	Participants in ESL,		
	ABE, ASE (Denominator		Completed One or
	- does not display)		More EFL
Member Total Unduplicated Count			
	1417	n/a	532
NOTES on LaunchBoard AEP Values	Special denominator	Not reported on the	Includes participants
	for EFL Gains and	dashboard	who achieved COMIS
*Participants are enrolled in one of	Transition to		outcome - student
the CAEP program areas and have	Postsecondary metric.		assessment or course
12+ instructional hours in the			progression
Program Year			





		CAEP Outcomes								
CAEP Summary Report	Enrollees (E)	Passed I-3 (F)	Other Literacy Gains (G)	HSD/HSE Achieved (H)	Post Secondary	Entered Employment Achieved (J)	Increased Wages Achieved (K)	Transition to Post Secondary Achieved (L)		
Member Total			, ,							
Unduplicated Count	1802	622	776	58	172	371	. 106	45		
AEP Dashboard	Participants	Completed an Immigrant Integration Milestone		Participants Who Earned a Diploma, GED or High School Equivalency	Participants Who Completed a Postsecondary Credential	Employment 2 Quarters After Exit	Change in Earnings	Transition to Postsecondary		
Member Total Unduplicated	rarticipants	none listed for		Equivalency	Credential	LAIC	change in Earnings	1 Ostseedilaal y		
Count		18-19					42% among 30			
	1787	377 for 19-20	n/a	57	190	203				
NOTES on LaunchBoard AEP Values	Participants are enrolled in one of the CAEP program areas and have 12+ instructional hours in the Program Year		the dashboard	acheived COMIS	participants who acheived COMIS outcome	Based on match with EDD wage file for students with SSNs an no enrollment anywhere in the following year	Different measure used. Values based on match with EDD wage file for students with SSNs an no enrollment anywhere in the following year	Includes participants who acheived COMIS outcome and gives students an additional year to achieve transition - data will lag by 1 year		





		Services									
CAEP Summary Report			Supportive		Transition	Career					
		Enrollees Who	Services	Training Services	Services	Services					
	Enrollees	Received Any	Received	Received	Received	Received					
	(M)	Services (N)	(O)	(P)	(Q)	(R)					
Member Total											
Unduplicated Count	2321	409	74	42	266	175					
AEP Dashboard											
		Students With									
		an Enrollment									
	Reportable	Who Received									
	Individuals	Services									
Member Total Unduplicated											
Count	2310	404	n/a	n/a	n/a	n/a					
	Reportable	Subset of	Not reported on	the dashboard							
Values	Individuals are	Reportable									
	either enrolled	Individuals									
	with 1+										
	instructional										
	hours OR										
	received any										
	services										





In summary, differences occur based on:

- Who is included (COMIS & TE)
- Data sources
- Definitions
- Reporting structure
- Validation & Deduplication
- No survey data included





AEP Purposes*



*Not a singular all-purpose tool

- Does not provide real time data
- Identifying Trends, Patterns, Gaps, Achievements
- Asking good questions
- Planning
- Evaluation
- Explore
 - Equity
 - Demographics
 - Student Status
 - Outcomes
- Identify Collaborators






Discussion

Questions & Answers



Thank You!



Jessica Chittaphong

AEP Dashboard Manager &
Program Coordinator
jchitta@wested.org



Blaire Willson Toso

Sr. Program Manager

Adult Ed & Workforce Dev

btoso@wested.org



Jay Wright
California Accountability Program
Manager
jwright@casas.org





