

LaunchBoard Primer Adult Education Pipeline











What is the LaunchBoard?

Statewide data visualization system supported by the Community College Chancellor's Office and hosted by Cal-PASS Plus, provides data on progress, employment, and earnings outcomes for community college pathways, adult education, and K14 career pathways.

This information is intended to facilitate local, regional, and statewide conversations about how to foster economic mobility.





It's a Dashboard







What about Dashboards

- 1. Dumb Better window into programs & students
- 2. Don't collect or fix your data
- 3. Only useful based on questions you want to ask
- 4. Not meant to replace existing enrollment and data collection systems
- 5. Tool for program improvement







- People want to know what happens to their students
- 2. Change the conversation w leadership, faculty, electeds
- 3. Support robust conversations about service improvement
- 4. Planning 3 year plan process
- 5. Better reporting to funders and state agencies







Contents

- 1. AEBG Data and Accountability Framework
- 2. Background Cal-PASS Plus & LaunchBoard
- 3. Adult Education Data Pipeline Overview
- 4. Implementation Timeline and Training





Spoilers – Why wait till the end

- 1. Begin Roll Out in July 2018
- 2. Training and Field Testing beginning July/August
- 3. Establishing CalPASS Account
- 4. Establishing CalPASS MOU if don't already have one





AEBG Data and Accountability

Legislative and member accountability, field teams, data collection, reporting and visualization





AB104: Data and Accountability Requirements

Identify common measures for determining effectiveness of members of consortia in meeting educational needs of adults

Align data used for reporting with data reported by local agencies for other purposes such as WIOA (Perkins, Strong Workforce)

Establish common assessments and policies regarding placement of adults into adult education program, measuring needs of adults, and effectiveness of providers

Report twice yearly to the legislature: Preliminary Report October 30th; Final Report March 1st after the end of the previous program year (July 1 to June 30th)





AB104: Data for Measuring the Effectiveness of Consortia:

- (1) How many adults are served by the consortium.
- (2) How many adults served by the consortium have demonstrated the following:
 - (A) Improved literacy skills.
 - (B) Completion of high school diplomas or their recognized equivalents.
 - (C) Completion of post-secondary certificates, degrees, or training.
 - (D) Transition into post-secondary education
 - (E) Placement into jobs.
 - (F) Improved Wages





AB104: Data for Measuring the Effectiveness of Consortia:

- (1) How many adults are served by the consortium.
- (2) How many adults served by the consortium have demonstrated the following:
 - (A) Improved literacy skills.
 - (B) Completion of high school diplomas or their recognized equivalents.
 - (C) Completion of post-secondary certificates, degrees, or training.
 - (D) Transition into post-secondary education
 - (E) Placement into jobs
 - (F) Improved Wages





3 Key Issues

Accountability

for outcomes and effectiveness shared equally by Colleges & K12 AE

Effectiveness

of consortia and of members – internal and external accountability

Consortium

and not agencies
as the primary unit
of practice and
services

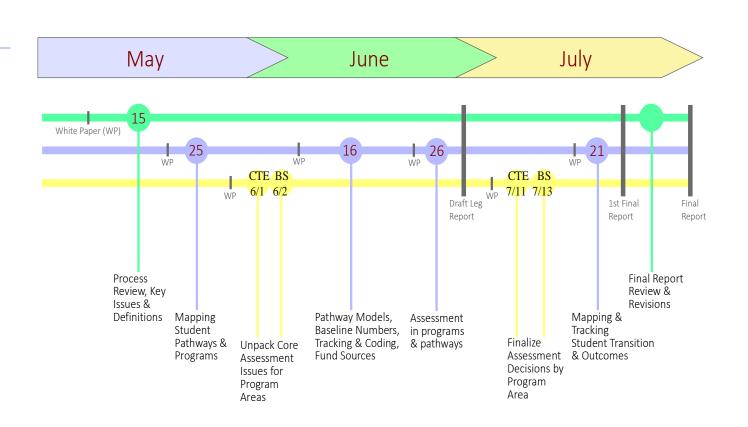




Adult Education Data and Accountability Planning Process

AEBG Field Team Process

- June and July 2017
- 3 Teams: Data & Accountability, CTE, Basic Skills
- 35 Field Participants
- K12, community college, WIOA system, labor, CDE, CCCCO
- 40 hours in 8 meetings over 8 weeks
- White papers, notes, agendas published on AEBG site







AUGUST 2017











Measuring Our Success

DATA AND ACCOUNTABILITY SYSTEMS AND COMMON ASSESSMENT IN THE CALIFORNIA ADULT EDUCATION BLOCK GRANT PROGRAM



California Department of Education
Tom Torlakson, State Superintendent of Public Instruction

California Community Colleges Chancellor's Office Eloy Ortiz Oakley, Chancellor

- 1. Reviews 2017 Field Team Process
- Defined Adult Education Populations and Programs
- 3. Identified AEBG Key Metrics for:
 - Enrollment/Participation
 - Progress
 - Transition
 - Completion and Outcomes
- 4. Recommendations for Aligning Assessment of Student Progress in ESL, ABE, and ASE
- 5. Recommended Process for Data Collection, Reporting, and Display





Data Collection and Visualization

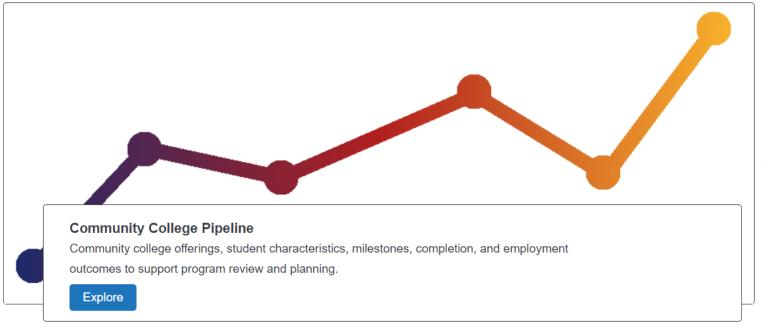
- TOPSpro Enterprise collection of K12 enrollment and outcome data
- Community college MIS reporting system for college enrollment data
- Data matching K12 and CC enrollment data and EDD Wage File Data postsecondary transition and employment data
- Supports both Annual reporting to the legislature, program improvement, and local member effectiveness
- Data dashboard for reporting and program improvement: Cal-PASS LaunchBoard





LaunchBoard

Statewide data system supported by the Community College Chancellor's Office and hosted by Cal-PASS Plus, provides data on progress, employment, and earnings outcomes for community college pathways, adult education, and K14 career pathways. This information is intended to facilitate local, regional, and statewide conversations about how to foster economic mobility.











Strong Workforce Program Ex

Completion and employment data for examining long-term outcomes.

Explore



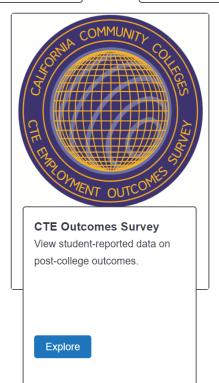
First-year momentum points for

evaluating college redesign efforts.

K-14 CTE Transitions

Examine outcomes for high school CTE students after they enroll in community college.

Explore





WestEd









Explore Data and Collaborate

Pre K-12 Schools Community
Colleges Universities Regional Learning
Collaboratives

Education-to-Workforce Pipeline



Cal-PASS Plus' mission is to provide actionable data to improve student success along the education-toworkforce pipeline. Collaboration using this data will inform better instruction, help close achievement gaps, identify scalable best practices, and improve transitions.



LaunchBoard



- Practitioner driven by educators who want more consistent and comprehensive information on CTE student outcomes
- Practitioner facing providing data to educators on student progress, completion, employment, and earnings outcomes
- Free to educational institutions who are CalPASS Members
- Data is FERPA Suppressed no data for cohorts smaller than 10 students
- Multiple accountability tools Strong Workforce Program, K14 Transitions,
 Guided pathways and Adult Ed
- Leverages existing data sets to support practitioner inquiry, planning, program improvement, and student equity
- Development team includes WestEd, Educational Results Partnership, RP Group, and Centers of Excellence





Also a Data Connector

- Student and program data, including characteristics, progress, and completion from the CCCCO MIS database (populated by colleges)
- Employment and earnings data from Employment Development Department UI wage file
- Employment outcomes compiled from the CTE Outcomes Survey
- Labor market information from EMSI
- K12 information from CALPADS (uploaded by K12 Cal-PASS Plus members)
- K12 adult education data collected by CASAS through TOPSpro Enterprise including CASAS testing and EFL attainment data



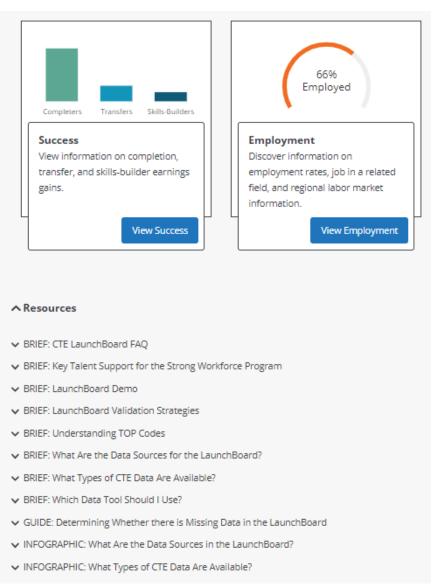




Resources

Access a searchable database of resources, or find related resources embedded in the Community College Pipeline



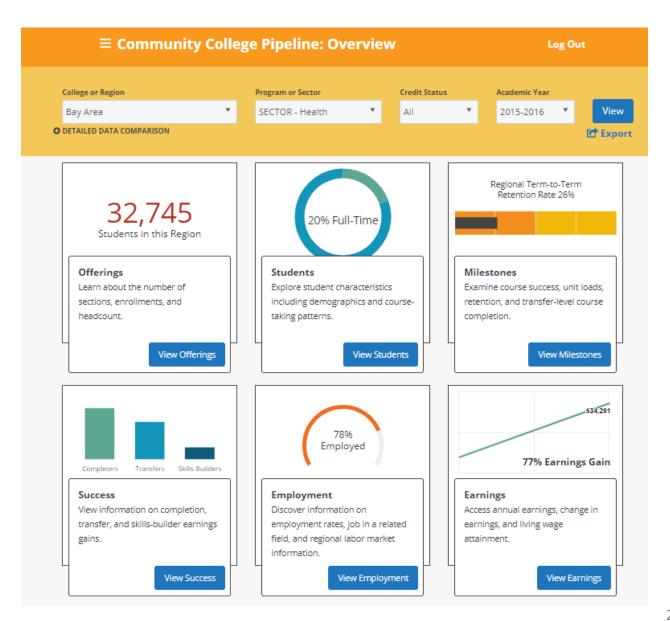






Overview

Showcases six metric clusters aligned to critical momentum points on a student journey





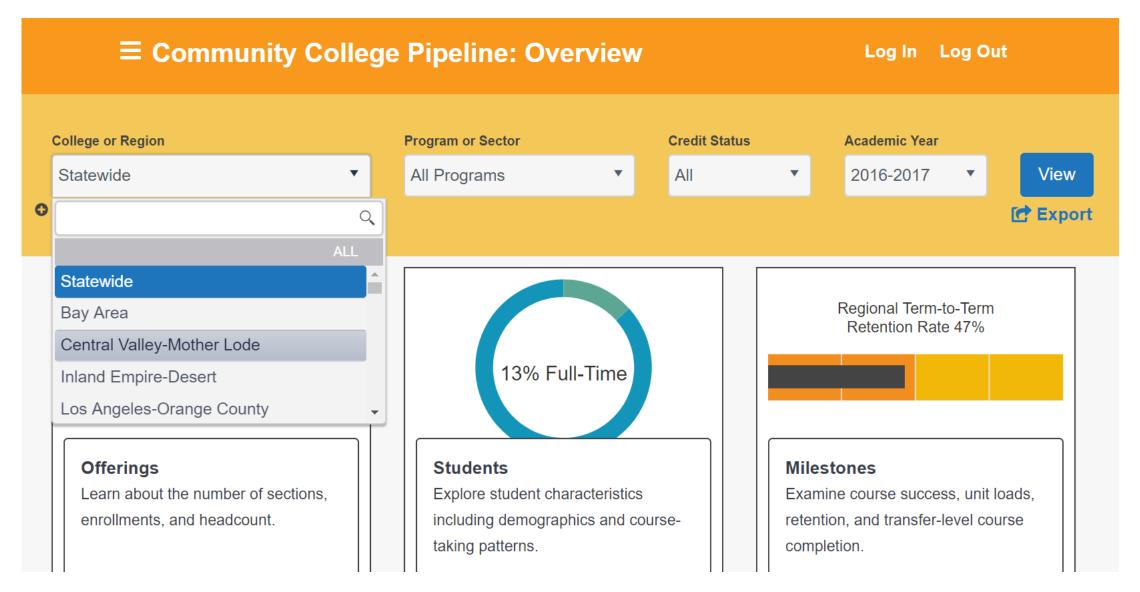


View information at three levels

- 1. Six high-level metrics on key points in students' journeys
- 2. Six infographics designed to support data-informed conversations about student progress, including equity gap analyses
- 3. Detailed data charts and tables with:
 - Disaggregation by ethnicity, gender, age
 - Comparison with other institutions
 - Time trends
 - Information on the top programs in the state
- 4. Visualize by program, region, consortium, or member

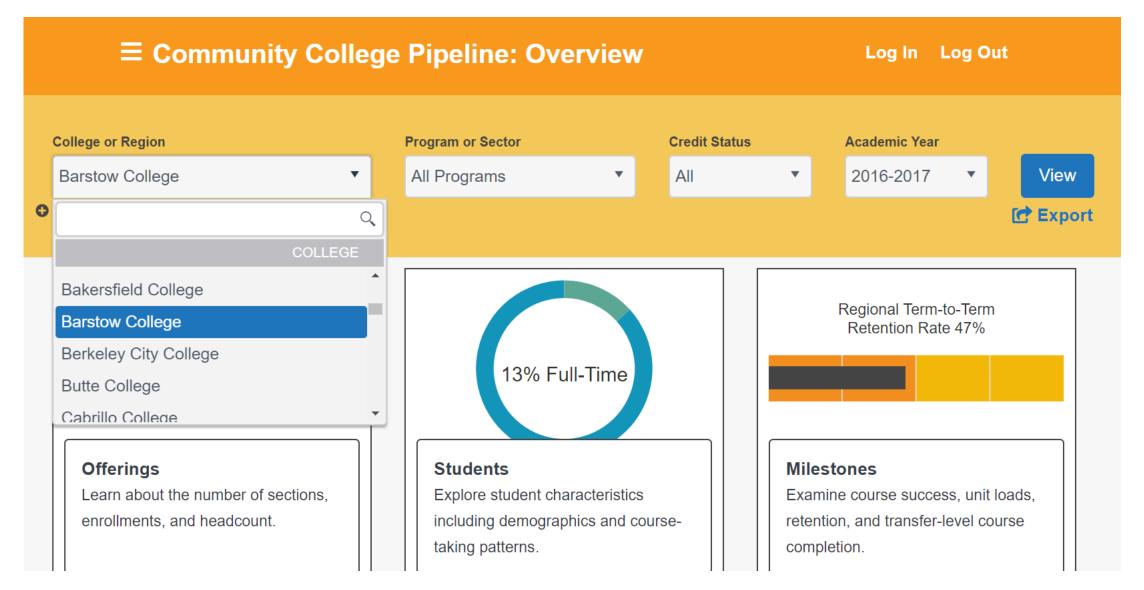






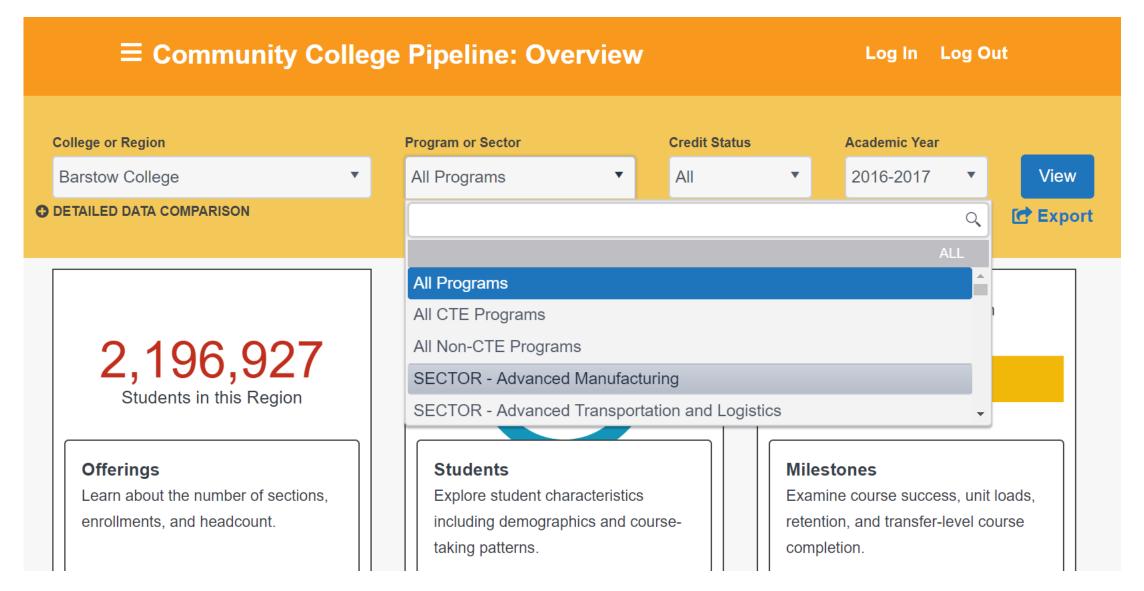






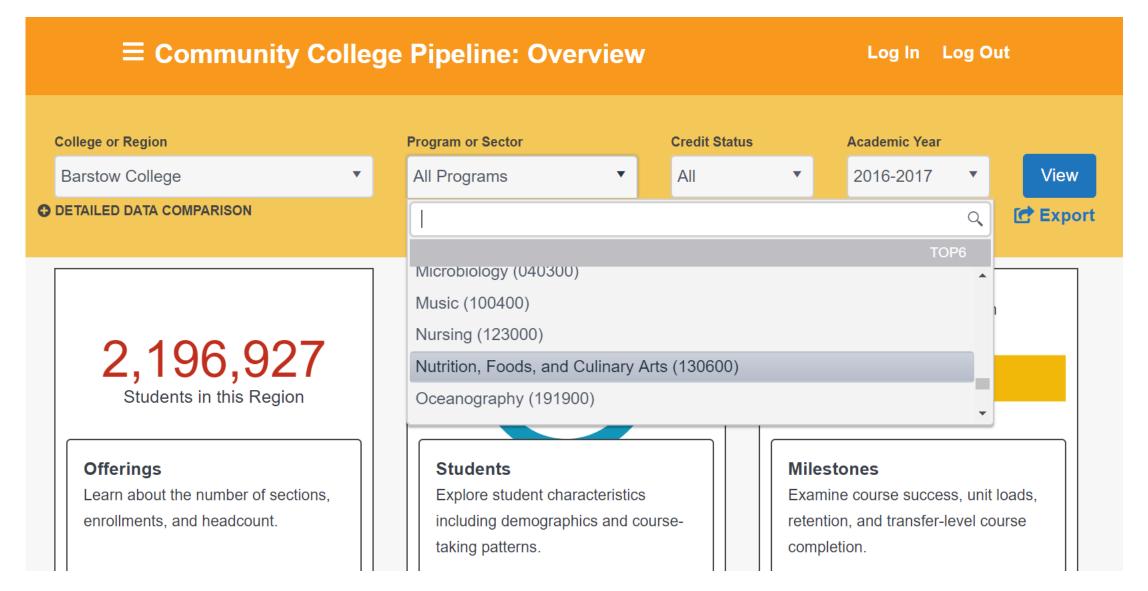






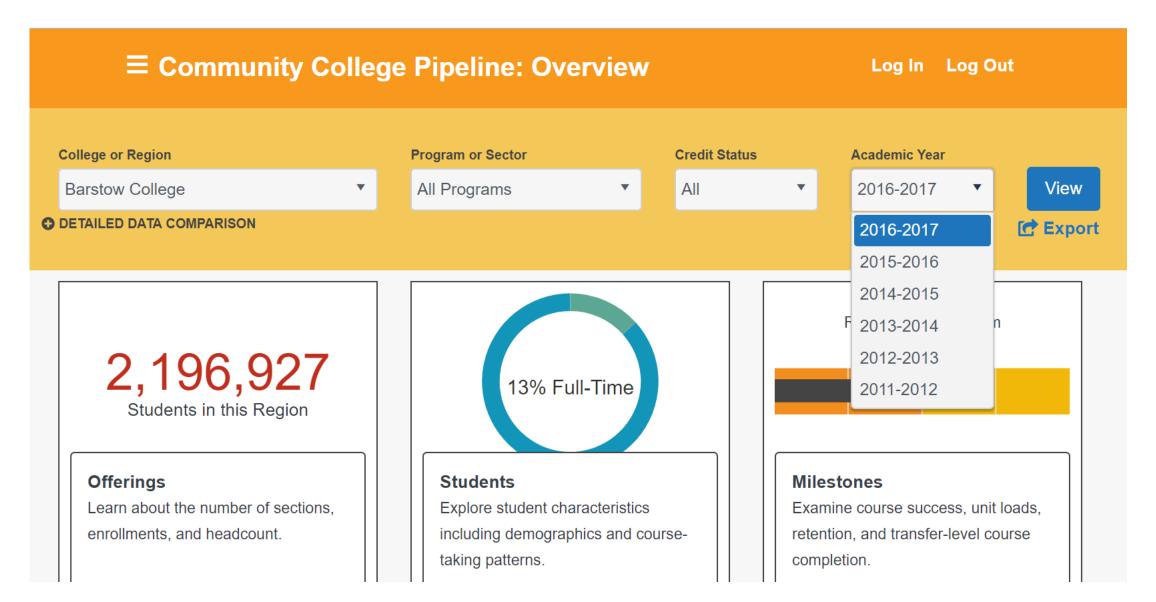






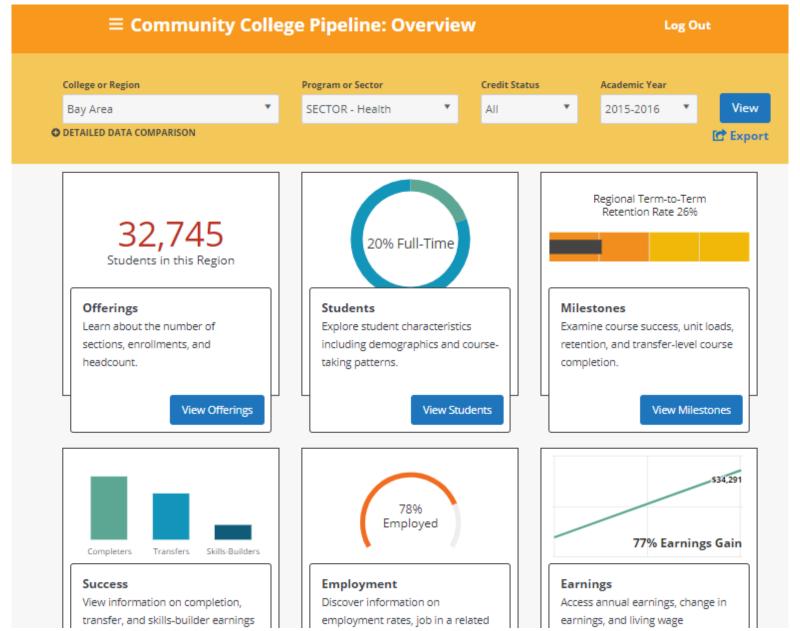






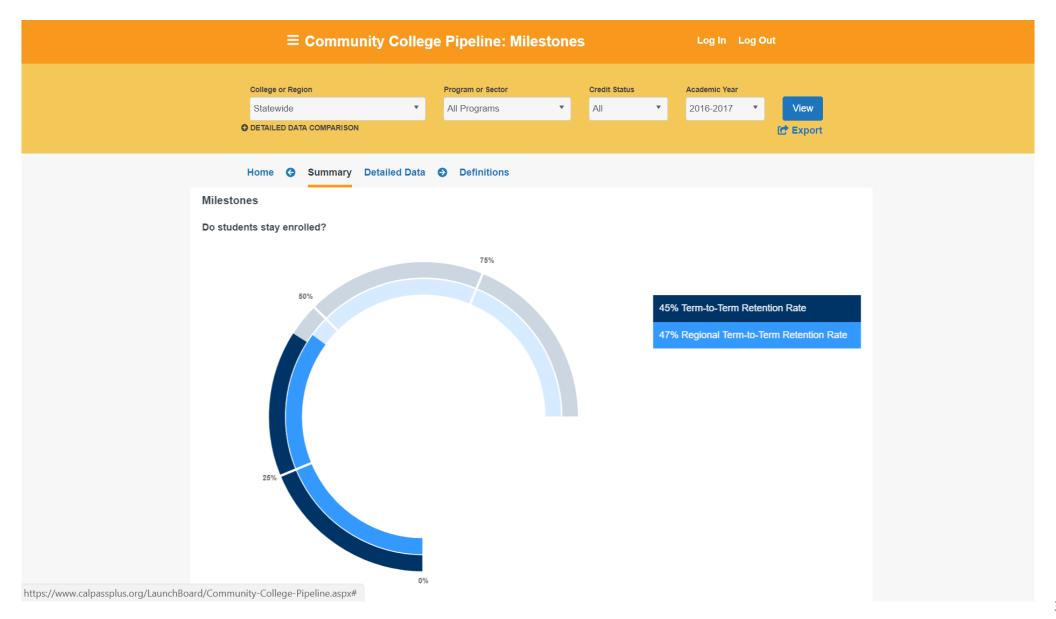






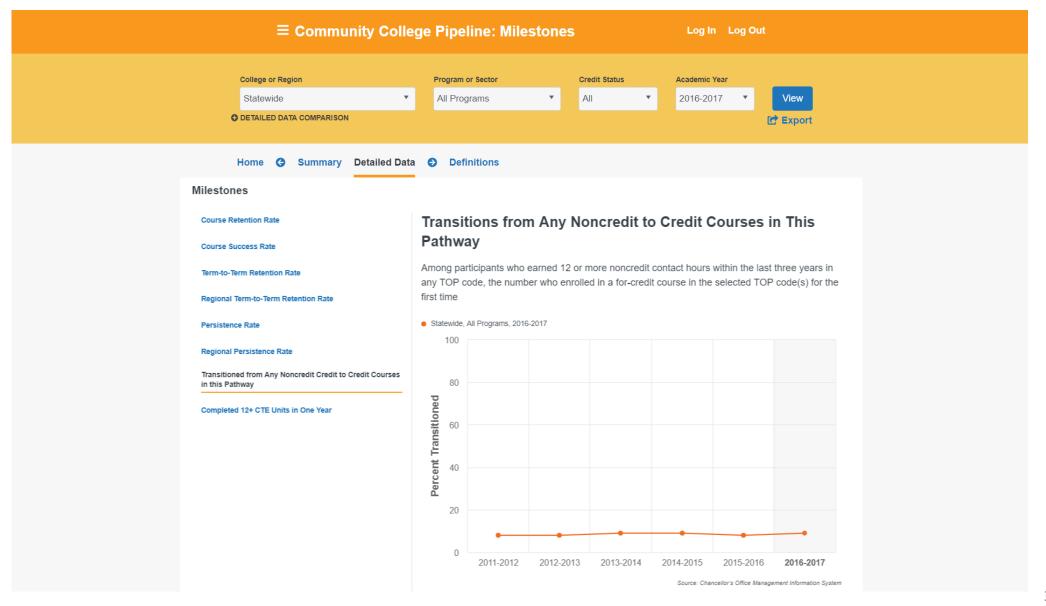






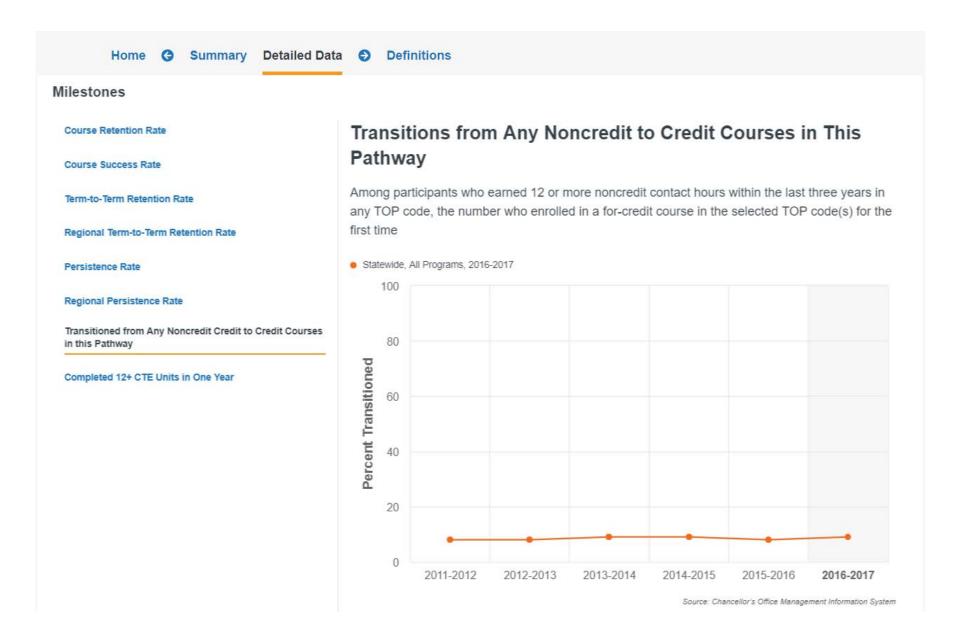










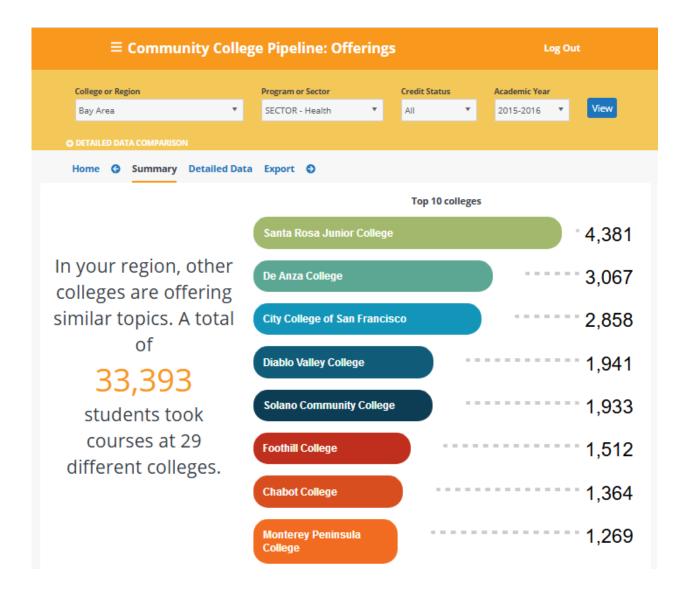






Summary: Offerings

Learn how many students are enrolled in the program, and at which institutions, in your region or consortium

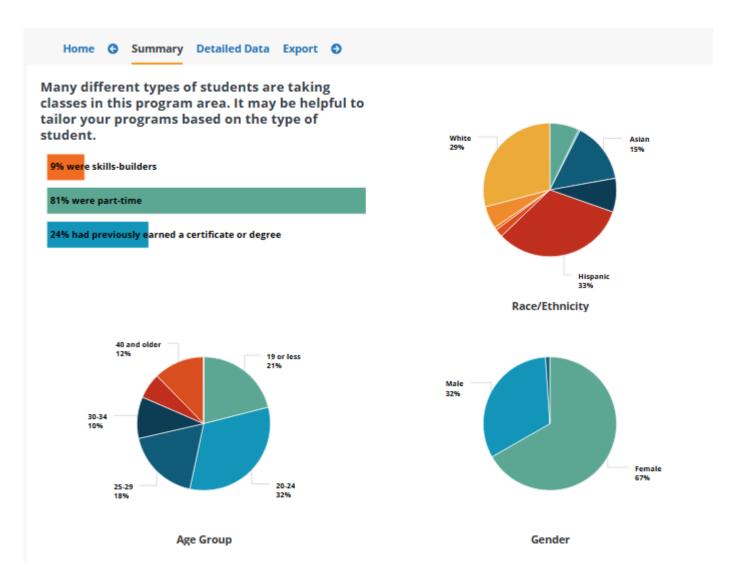






Summary: Students

See demographic breakdowns as well as contextual information on skills-builders, stackable credentials, and part-time status

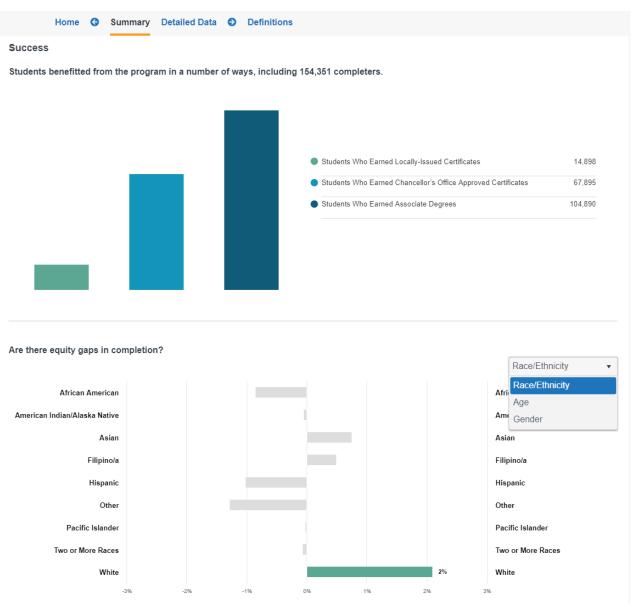






Summary: Success

Examine if students are completing awards and identify equity gaps in student success

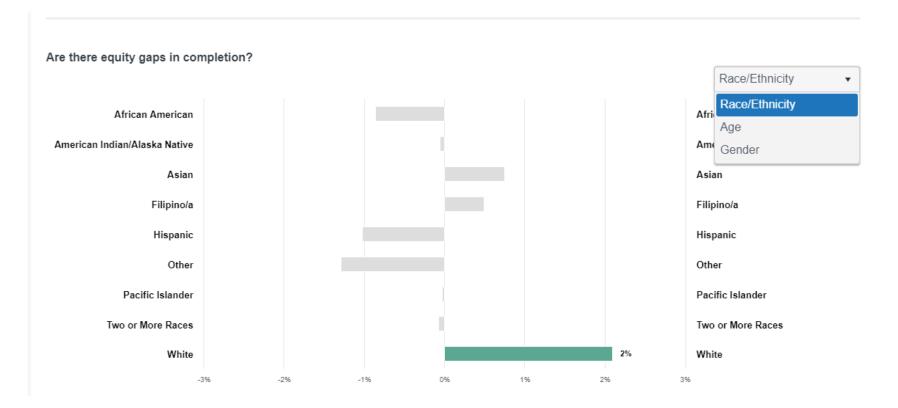






Summary: Success

Examine if students are completing awards and identify equity gaps in student success

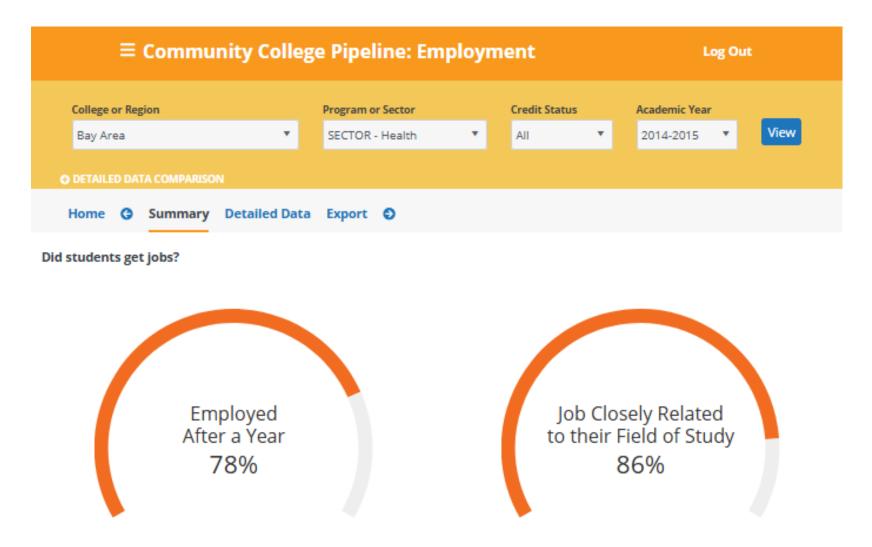






Summary: Employment

See what percentage of students got a job and whether the job was related to their field of study

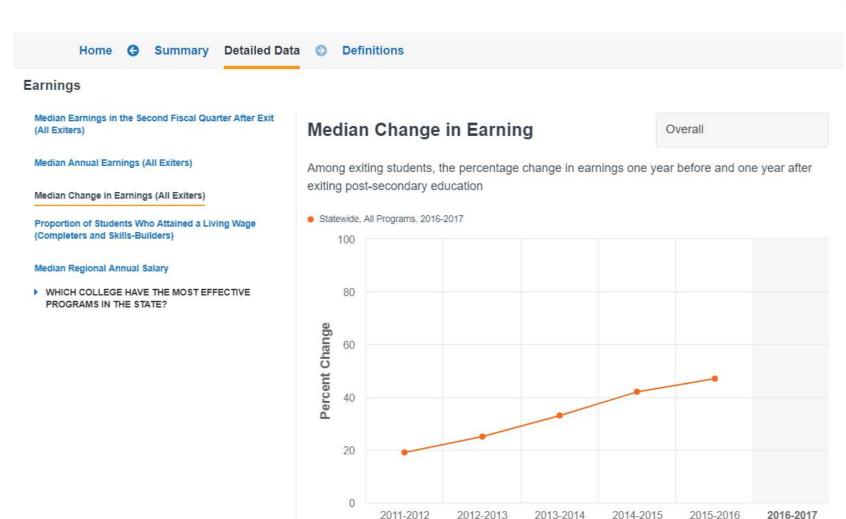






Detail: Change in Earnings

See change in earnings one year pre and post exit



Source: Chancellor's Office MIS system, National Student Clearinghouse, Employment Development Department Unemployment Insurance Dataset

∨ Resources





Race/Ethnicity

Summary: Earnings

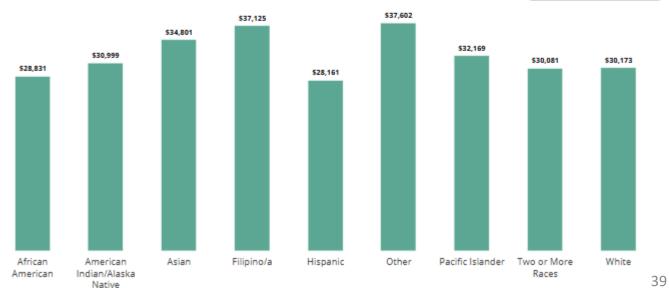
This tab also shows how student earnings compare to wages for related jobs in the region and relative earnings for various demographic groups.

Are students making expected wages?

Students made more than expected given their program of study.



Are there equity gaps in earnings?

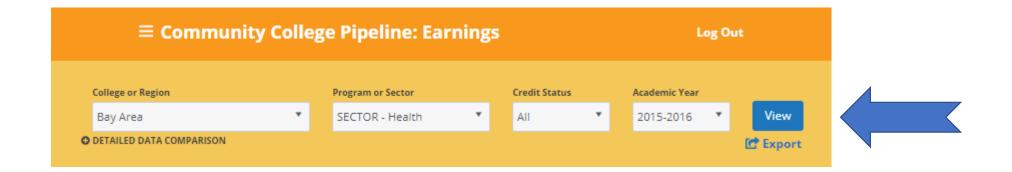


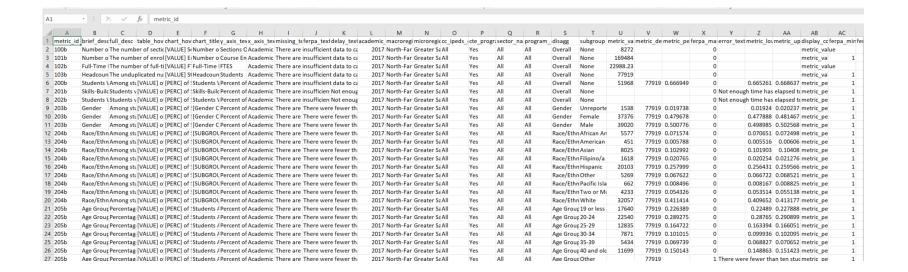




Detailed Data

Export results to support local and regional data use









Adult Ed Pipeline





Overview

- Rollout in July 2018 Field testing and training beginning in July
- Focus Groups with DAC and State Staff
- Builds upon Measuring Our Success Metrics and other data points requested by adult education practitioners
- Organized by Student Momentum Points
- Includes a special view of just the Major Reporting Metrics to the legislature for quick reference by practitioner
- Matches K12 enrollment and MIS datasets and EDD wage file data to accurately capture postsecondary transition, completion, and employment after exit (some will take time to populate)
- Data Element Dictionary includes 88 distinct metrics and data points



Source Documents



AUGUST 2017











Measuring Our Success

DATA AND ACCOUNTABILITY SYSTEMS AND COMMON ASSESSMENT IN THE CALIFORNIA ADULT EDUCATION BLOCK GRANT PROGRAM



California Department of Education Tom Torlakson, State Superintendent of Public Instruction

California Community Colleges Chancellor's Office Eloy Ortiz Oakley, Chancellor

LaunchBoard Adult Education Dashboard Data Element Dictionary

LaunchBoard Adult Education Dashboard Data Element Dictionary
May 3, 2018 | P. 1



Source Documents



10

11

12

13

19

LaunchBoard Adult Education Dashboard Data Element Dictionary

PROGRAM SIZE.. AE 200. TOTAL ADULTS SERVED - INSTRUCTIONAL PROGRAMS AND SERVICES AE 201. TOTAL ADULTS SERVED - REPORTABLE ADULTS FOR SUPPORT AND CAREER SERVICES 21 AE 202. TOTAL PARTICIPANTS WITH 12+ INSTRUCTIONAL CONTACT HOURS 22 AE 203. HEADCOUNT FOR WHERE PARTICIPANTS ARE TAKING COURSES 22 AE 204. PARTICIPANTS IN A SINGLE PROGRAM 23 POPULATION CHARACTERISTICS. AE 300. GENDER 25 AE 301. ETHNICITY 26 AE 302. AGE GROUP 28 AE 303. CULTURAL BARRIERS REPORTABLE INDIVIDUALS 29 AE 304. DISPLACED HOMEMAKER REPORTABLE INDIVIDUALS 30 AE 305. ENGLISH LANGUAGE LEARNER REPORTABLE INDIVIDUALS 32 AE 306. EX-OFFENDER REPORTABLE INDIVIDUALS 33 AE 307. FOSTER YOUTH REPORTABLE INDIVIDUALS 35

DATA COMPARISONS AND CAVEATS.

ADULT EDUCATION PROGRAMS......

AE 308, HOMELESS REPORTABLE INDIVIDUALS

May 3, 2018 | P. 2

LaunchBoard Adult Education Dashboard Data Element Dictionary

PROGRAMS

AE 100. COUNT OF PARTICIPANTS IN ENGLISH AS A SECOND LANGUAGE
AE 101. COUNT OF PARTICIPANTS IN ADULT BASIC EDUCATION

AE 102. COUNT OF PARTICIPANTS IN ADULT SECONDARY EDUCATION

AE 103. COUNT OF PARTICIPANTS IN CAREER AND TECHNICAL EDUCATION

AE104. SUBCATEGORY: PARTICIPANTS IN PROGRAMS FOR ADULTS WITH DISABILITIES

AE 106. SUBCATEGORY: ADULTS TRAINING TO SUPPORT CHILD SCHOOL SUCCESS 15

AE 107. SUBCATEGORY: WORKFORCE ENTRY AND RE-ENTRY FOR SPECIFIC POPULATIONS 16

AE 108. SUBCATEGORY: COUNT OF PARTICIPANTS IN PRE-APPRENTICESHIP TRAINING PROGRAMS

AE 105. SUBCATEGORY: ADULTS WITH DISABILITIES PARTICIPATING IN ESL, ABE, ASE, OR CTE

AE 109. SUBCATEGORY: COUNT OF PARTICIPANTS IN INTEGRATED EDUCATION AND TRAINING

LaunchBoard Adult Education Dashboard Data Element Dictionary
May 3, 2018 | P. 1



Source Documents



AE 309. LONG-TERM UNEMPLOYED REPORTABLE INDIVIDUALS	37					
AE 310. LOW INCOME REPORTABLE INDIVIDUALS	39					
AE 311. LOW LEVELS OF LITERACY REPORTABLE INDIVIDUALS						
AE 312. MIGRANT WORKER REPORTABLE INDIVIDUALS						
AE 313. SEASONAL FARM WORKER REPORTABLE INDIVIDUALS						
AE 314. EXHAUSTING TANF WITHIN TWO YEARS REPORTABLE INDIVIDUALS						
AE 315. SINGLE PARENT REPORTABLE INDIVIDUALS	46					
LE 316. PARTICIPANTS TAKING COURSES IN MORE THAN ONE PROGRAM AREA	47					
AE 317. PARTICIPANTS WHO TOOK COURSES AT MORE THAN ONE ADULT SCHOOL						
AE 318. PARTICIPANTS WHO WERE SIMULTANEOUSLY TAKING COURSES AT BOTH ADULT	SCHOOLS					
ND COMMUNITY COLLEGES	49					
w. namo.vna						
MILESTONES	50					
AE 400. ENROLLED IN A SUBSEQUENT COURSE	50					
AE 401. IMPROVED ONE OR MORE EDUCATIONAL FUNCTIONING LEVELS	50					
AE 402. COMPLETED AN ESL MILESTONE	51					
AE 403. COMPLETED A BASIC SKILLS COURSE MILESTONE	52					
AE 404. COMPLETED A HIGH SCHOOL DIPLOMA MILESTONE						
PECIAL NOTE: IT APPEARS WE DO NOT CURRENTLY HAVE DATASET TO POPULATION AE404 IN THE						
IRST BUILD. IF SO, WE WILL INCLUDE THIS IN THE SECOND BUILD.	53					
LE 405. COMPLETED A WORKFORCE PREPARATION MILESTONE	53					
AE 406. COMPLETED AN OCCUPATIONAL SKILLS GAIN	54					
AE 407. COMPLETED AN ADULTS WITH DISABILITIES MILESTONE	55					
AE 500. TRANSITIONED TO ASE	57					
AE 501. TIME TO TRANSITION TO ASE	58					
AE 502. TRANSITIONED TO POSTSECONDARY	60					
E 503. TRANSITIONED TO DEVELOPMENTAL CREDIT COLLEGE COURSEWORK	61					
E 504. ENROLLED IN ADULT EDUCATION AFTER TAKING A CREDIT COLLEGE COURSE	63					
AE 505. COMPLETED 6+ COLLEGE CREDIT UNITS	64					
AE 506. RECEIVED A PELL GRANT	65					
AE 507. (COMMUNITY COLLEGE) GPA of 2.0 or Higher	66					
BASIC SKILLS	68					

 ${\it Launch Board Adult Education Dashboard Data Element Dictionary } \\ {\it May 3, 2018 \mid P. 3}$

AE 600. SUBSEQUENTLY TOOK A CREDIT DEVELOPMENTAL ESL COURSE	68				
AE 601. SUBSEQUENTLY TOOK A CREDIT DEVELOPMENTAL ENGLISH OR READING COURSE	69				
AE 602. SUBSEQUENTLY TOOK A CREDIT DEVELOPMENTAL MATH COURSE	70				
AE 603. Subsequently Took a Transfer-Level English Course	71				
AE 604A. TIME FOR ESL PARTICIPANTS TO COMPLETE TRANSFER-LEVEL ENGLISH	72				
AE 604B. TIME FOR ABE PARTICIPANTS TO COMPLETE TRANSFER-LEVEL ENGLISH					
AE 604C. TIME FOR ASE PARTICIPANTS TO COMPLETE TRANSFER-LEVEL ENGLISH	74				
AE 605. Subsequently Took a Transfer-Level Math Course	75				
AE 606A. TIME FOR ESL PARTICIPANTS TO COMPLETE TRANSFER-LEVEL MATH					
AE 606B. TIME FOR ABE PARTICIPANTS TO COMPLETE TRANSFER-LEVEL MATH	78				
COMPLETION	81				
AE 700. PARTICIPANTS WHO COMPLETED AN ADULT EDUCATION BASIC SKILLS PROGRAM	81				
AE 701. PARTICIPANTS WHO EARNED A DIPLOMA, GED, OR HIGH SCHOOL EQUIVALENCY	83				
AE 702. PARTICIPANTS WHO EARNED AN POSTSECONDARY ADULT EDUCATION CTE CERTIFI	CATE				
	84				
AE 703. PARTICIPANTS WHO EARNED A LOW-UNIT CREDIT CERTIFICATE	85				
AE 704. PARTICIPANTS WHO EARNED A HIGH-UNIT CREDIT CERTIFICATE	86				
AE 705. PARTICIPANTS WHO EARNED AN ASSOCIATE DEGREE	87				
AE 706. TIME TO EARNING A COMMUNITY COLLEGE AWARD	88				
AE 707. PARTICIPANTS WHO COMPLETE A POSTSECONDARY CREDENTIAL	89				
THE COMPANY					
EMPLOYMENT					
AE 800. SECOND QUARTER EMPLOYMENT	91				
AE 801. FOURTH QUARTER EMPLOYMENT	92				
AE 802. SECOND QUARTER EARNINGS	93				
AE 803. CHANGE IN EARNINGS	94				
AE 804. MEDIAN ANNUAL EARNINGS	95				
AE 805. EARNINGS COMPARED TO THE REGIONAL LIVING WAGE	96				
SUCCESS BASED ON BARRIERS TO EMPLOYMENT	98				
AE 900. FUNCTIONAL SKILL LEVEL INCREASES FOR ABE PARTICIPANTS WITH BARRIERS TO					
EMPLOYMENT	98				

LaunchBoard Adult Education Dashboard Data Element Dictionary May 3, 2018 | P. 4



 Consortium
 Member
 Member Type
 Program Year

 Statewide
 ▼
 All Programs
 ▼
 All
 ▼
 2015-2016
 ▼
 Update

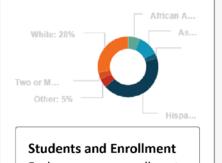




AEBG Report Card

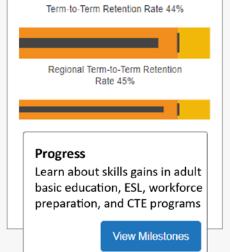
Consortium, member, and regional performance on the Measuring our Success metrics

View Offerings



Explore program enrollment, student demographics, and barriers to employment

View Students





Transition

Learn about student transition into postsecondary education and college credit pathways

View Success

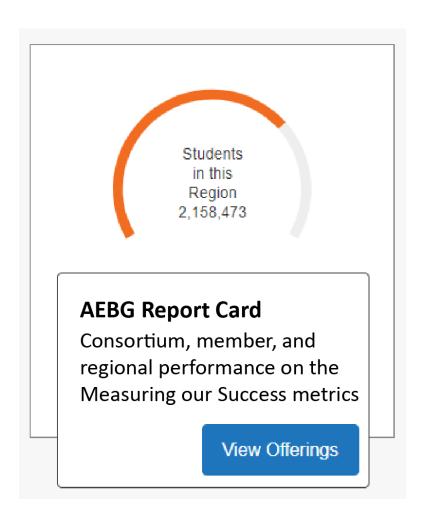








Report Card



AE 200 Total Adults Served

AE 202 Total Participants

AE 401 Completed 1+ EFL

AE 405 Workforce Prep MS

AE 701 Earned Diploma/HSE

AE 502 Trans to Postsec

AE 702-705 Postsec Cred Compl

AE 800 2Q employment

AE 801 4Q employment

AE 804 Ann Med Earnings

AE 803 Change in Earnings





Students and Enrollment



AE 100-108 Programs

AE 200 Adults Served

AE 201 Service Only Students

AE 202 Participants Served

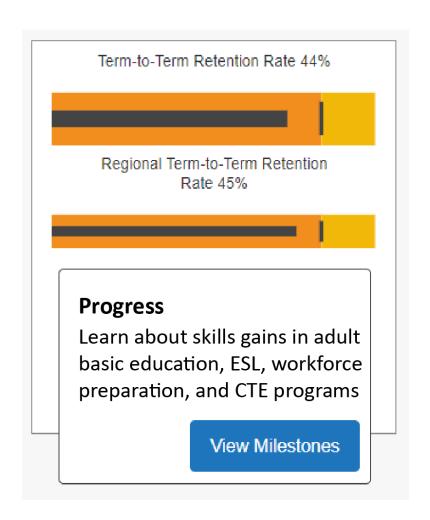
AE 203 Where Taking Courses

AE 204 Part's in a Single Program





Progress

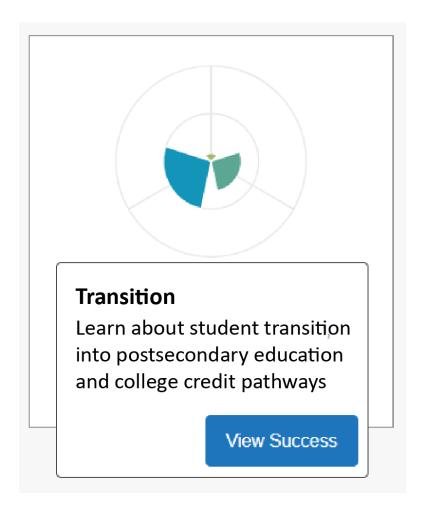


AE 401 Completed 1+ EFL AE 405 Workforce Prep MSG AE 406 Occup Skills Gain AE 603 Transf Lev Eng (TLE) 604A Time ESL to TLE 604B Time ABE to TLE 604C Time ASE to TLE AE 605 Transf Lev Math (TLM) 606A Time ESL to TLM 606B Time ABE to TLM 606C Time ASE to TLM





Transition

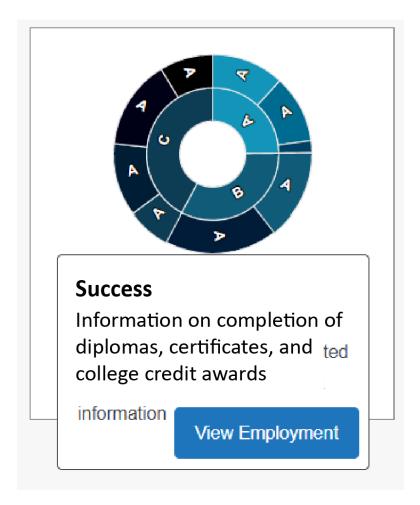


AE 500 Trans to ASE
AE 502 Trans to Postsec
AE 503 Trans to Cr DevEd
AE 505 Compl 6+ Units
AE 507 GPA 2.0 +
AE 504 Enr AE after coll





Success

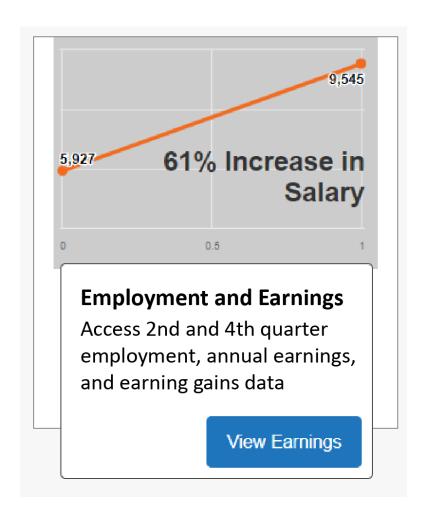


AE 701 Diploma HSE Comp Postsec Cred Completion AE 702-705 Aggreg AE 702 AE or CC CTE Cert AE 703 Cred Low unit Cert AE 704 Cred High unit Cert AE 705 Assoc Degree AE 706 Time to Award





Employment and Earnings



AE 800 2Q employment
AE 801 4Q employment
AE 804 Ann Med Earnings
AE 803 Change in Earnings
AE 805 Earnings com living wage





Notes about First Build

- Only One Year of K12 Unitary Student Data
- Transition and Employment Data Only Available for Noncredit
- Using Noncredit Data Only for the College Build
- Expand better disaggregate and measurable skills gain data by quarter and program
- At this time cannot disaggregate data by pathway within program areas – CTE pathways and sectors





Notes for Users





Accessing the LaunchBoard

- Only CalPASS Plus member LEA's and Colleges can access the LaunchBoard
- 1,521 institutions in California are currently members
- Includes LEA's, County Offices, ROP's, Charter Schools, Colleges, and Universities
- Member Lookup on the CalPASS site Use this link https://www.calpassplus.org/Calpass/Join/Members
- If your district is not a member then they need to do an MOU with CalPASS for you to access the LaunchBoard
- If your district is a member you should be able to create an account and access the data





≡ LaunchBoard Home

Log In Log Out

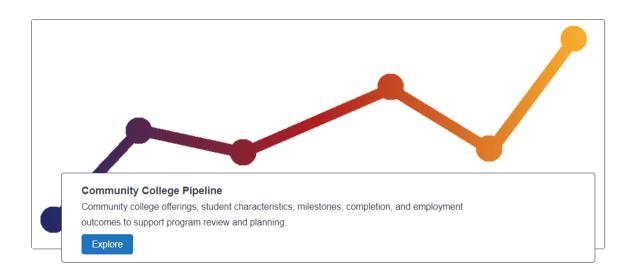
Update! Changes to LaunchBoard, Click Here to Download

Tools for Data-Backed Decisions

The LaunchBoard, a statewide data system supported by the California Community Colleges Chancellor's Office and hosted by Cal-PASS Plus, provides data to California community colleges on progress, employment, and earnings outcomes for both CTE and non-CTE pathways.



This information is intended to facilitate local, regional, and statewide conversations about how to foster economic mobility.



If your district is a member you may request an account at: https://www.calpassplus.org/Launchboard/Home.aspx

Click "Log In" on home page







Login

Use this page if you do have a valid login information. If you believe you have an account on any of our sites but forgot your password - please use "Forgotten password" link in the bottom of the Existing Users section.

If you had an account on my.calpass.org, your account has been migrated to this system. Just click the "Forgotten password" link in the bottom of the Existing Users section to activate your account. Your account information will be emailed to you. Please do not request a new account if you had a my.calpass.org account.

If you have never created an account here or on my.calpass.org, please request a new account creation by filling out a short form on the right.

er name:						
sword: Remember me	Please request a new account to be created by filling in a simple contact form. Click on the button to submit.					
Log on Forgotten password	First Name: Last Name: Email: Phone: Organization: Job Title: Special Request: Request Login					





If your District is not a member:

https://www.calpassplus.org/CalPASS/Join.aspx

Cal-PASSPlus Ho	ome	About Us	Join	News and Updates	Help	Contact	Log-In
-----------------	-----	----------	------	------------------	------	---------	--------

Join Cal-PASS Plus

To join Cal-PASS Plus, there are two options:

1) If you are the authorized signer, complete an online MOU.

Or

If you are <u>not</u> the authorized signer, complete a **classic MOU** request form. Once you submit the request you will receive a full MOU to review, sign and mail to Cal-PASS Plus. PLEASE NOTE: You must mail in a signed MOU to be recognized as a user.

2) Once you receive your MOU confirmation, you may submit your data using the simple data upload tool.

For help in completing the MOU, data submission, or for general questions contact:

Devin Moynihan Educational Results Partnership Phone: (916) 498-8980

Email: dmoynihan@edresults.org

For technical support, please email help@calpassplus.org or call (916) 678-0101.

2300 N Street, Suite 3 Sacramento, CA 95816 | Phone: 916.498.8980

Privacy Policy





CalPASS MOU Questions

- MOU specifically addresses conditions under FERPA in which LEA can share data with CalPASS for Research and Other Purpose. (Lists all the FERPA exceptions)
- Identifies all limitations for use of data by CalPASS including when data can be accessed for research or is subject to limited public release of aggregate data.





LaunchBoard Training/Data Events

- Field testing of site in July with 3 or more consortia consortia interested in volunteering should contact Randy
- Bundle LaunchBoard training with training on how to use the data for conversations about student momentum and improving outcomes
- Will be deployed as part of unified regional training that looks at student data, community needs data, and labor market tools to support consortia development of their three year plans





Questions

Contact:

Randy Tillery rtiller@wested.org